# EURO ISTOXX® ENVIRONMENTAL 50 EQUAL WEIGHT INDEX

#### **Index description**

The EURO iSTOXX Environmental 50 Equal Weight Index tracks the performance of 50 liquid Eurozone stocks that are classed as leaders with regard to environmental criteria.

Companies must also fulfill certain standards for other ESG aspects. ESG assessment is based on Sustainalytics' transparent ESG performance rating model. The index components are equal-weighted; and the index is reviewed quarterly.

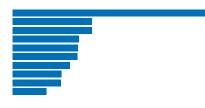
#### **Key facts**

- »Offers balanced approach to ESG-conscious investing
- »Consistently picks companies whose initiatives are changing big business's relationship with the environment
- »Index performance less dependent on the performance of individual members due to the reduced importance of single components
- »Stronger representation of smaller companies, compared to a market capitalization-weighted version
- »Liquid benchmark

#### **Descriptive statistics**

Index	Market	Market cap (USD bn.)		Components (USD bn.)		Component weight (%)		Turnover (%)	
	Full	Free-float	Mean	Median	Largest	Smallest	Largest	Smallest	Last 12 months
EURO iSTOXX Environmental 50 Equal Weight Index	N/A	112.4	2.2	2.3	2.7	1.4	2.4	1.3	50.4
EURO STOXX Index	8,032.2	5,711.7	19.6	7.9	289.2	1.8	5.1	0.0	2.9

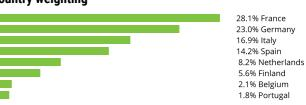
#### Supersector weighting (top 10)



25.6% Banks
9.7% Telecommunications
9.7% Utilities
8.1% Insurance
8.0% Technology
8.0% Industrial Goods & Services
7.0% Energy
6.0% Health Care
5.9% Automobiles & Parts

4.1% Chemicals

#### **Country weighting**



#### Risk and return figures<sup>1</sup>

Index returns				R	eturn (%)			An	nualized re	turn (%)
	Last month	YTD	1Y	3Y	5Y	Last month	YTD	1Y	зү	5Y
EURO iSTOXX Environmental 50 Equal Weight Index	2.3	19.8	27.8	34.9	27.5	N/A	N/A	28.1	10.6	5.0
EURO STOXX Index	3.2	21.8	28.1	37.2	31.4	N/A	N/A	28.3	11.2	5.7
Index volatility and risk	Annualized volatility (%) Annualized Sharp							pe ratio <sup>2</sup>		
EURO iSTOXX Environmental 50 Equal Weight Index	15.5	19.3	21.7	22.0	22.9	N/A	N/A	1.2	0.4	0.2
EURO STOXX Index	17.4	18.6	21.8	21.9	22.7	N/A	N/A	1.1	0.5	0.2
Index to benchmark		Correlation Trackin						Tracking	error (%)	
EURO iSTOXX Environmental 50 Equal Weight Index	1.0	1.0	1.0	1.0	1.0	5.1	4.7	4.4	4.1	3.8
Index to benchmark	Beta Annualized informa						tion ratio			
EURO iSTOXX Environmental 50 Equal Weight Index	0.8	1.0	1.0	1.0	1.0	-2.1	-0.6	-0.1	-0.2	-0.2

<sup>&</sup>lt;sup>1</sup> For information on data calculation, please refer to STOXX <u>calculation reference guide</u>

(USD, gross return), all data as of Jul. 31, 2023



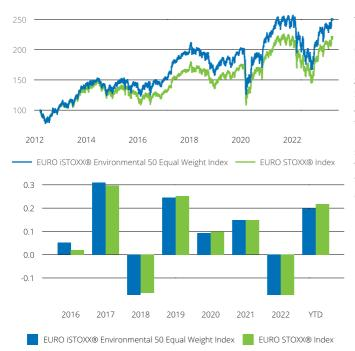
<sup>&</sup>lt;sup>2</sup> Based on EURIBOR1M

## **EURO ISTOXX® ENVIRONMENTAL 50 EQUAL WEIGHT INDEX**

#### Fundamentals (for last 12 months)

Index		Price/earnings incl. negative		rice/earnings excl. negative	Price/ book	Dividend yield (%) <sup>3</sup>	Price/ sales	Price/ cash flow
	Trailing	Projected	Trailing	Projected	Trailing	Trailing	Trailing	Trailing
EURO iSTOXX Environmental 50 Equal Weight Index	11.9	10.0	10.8	9.6	1.2	5.4	0.8	17.2
EURO STOXX Index	15.4	12.5	13.5	12.2	1.7	4.1	1.1	10.6

#### Performance and annual returns4



#### Methodology

The parent index is the STOXX® Europe 600 Index. Components are selected if they come from a Eurozone country, are not in contravention of UN Global Compact principles or involved in controversial weapons activities, as identified by Sustainalytics, and have environmental (E), social (S) and governance (G) scores equal to or exceeding 50, as determined by

All eligible companies are ranked in descending order based on their freefloat market capitalization. The 100 companies with the highest free-float market capitalization are ranked again in descending order based on their E score. The 50 companies with the highest E scores are selected for the index. The components are equal-weighted; and the index is reviewed quarterly. The detailed methodology including the calculation formula can be found in our rulebooks: www.stoxx.com/rulebooks

#### Versions and symbols

Index		ISIN	Symbol	Bloomberg	Reuters
Gross Return	EUR	CH0459308562	ISXE50EG	ISXE50EG INDEX	.ISXE50EG
Net Return	EUR	CH0459308539	ISXE50EN	ISXE50EN INDEX	.ISXE50EN
Price	EUR	CH0459308521	ISXE50EP	ISXE50EP INDEX	.ISXE50EP
Gross Return	USD	CH0459308497	ISXE50UG		.ISXE50UG
Net Return	USD	CH0459308463	ISXE50UN		.ISXE50UN
Price	USD	CH0459308430	ISXE50UP		.ISXE50UP

#### **Quick facts**

Equal Weight
No cap
50
Quarterly
dayend
18:00:00 18:00:00
100 as of Mar. 19, 2012
Available since Mar. 19, 2012
Jan. 30, 2019

To learn more about the inception date, the currency, the calculation hours and historical values, please

#### CONTACT DETAILS

STOXX customer support | P +41 43 430 7272 | customersupport@stoxx.com | https://gontigo.com/support/

STOXX, Deutsche Boerse Group (DBAG) and their licensors, research partners or data providers do not make any warranties or representations, express or implied, with respect to the timeliness, sequence, accuracy, completeness, currentness, merchantability, quality or fitness for any particular purpose of its index data and exclude any liability in connection therewith. STOXX, DBAG and their licensors, research partners or data providers are not providing investment advice through the publication of indices or in connection therewith. In particular, the inclusion of a company in an index, its weighting, or the exclusion of a company from an index, does not in any way reflect an opinion of STOXX, DBAG or their licensors, research partners or data providers on the merits of that company. Financial instruments based on the STOXX® indices, DAX® indices or on any other indices supported by STOXX are in no way sponsored, endorsed, sold or promoted by STOXX, DBAG or their licensors, research partners or data providers.

#### **BACKTESTED PERFORMANCE**

This document contains index performance data based on backtesting, i.e. calculations of how the index might have performed prior to launch if it had existed using the same index methodology and based on historical constituents. Backtested performance information is purely hypothetical and is provided in this document solely for information purposes. Backtested performance does not represent actual performance and should not be interpreted as an indication of actual performance.

#### CUSTOMIZATION

The index can be used as a basis for the definition of STOXX® Customized Indices, which can be tailored to specific client or mandate needs. STOXX offers customization in almost unlimited forms for example in terms of component selection, weighting schemes and personalized calculation methodologies

<sup>3</sup> gr. div. yield is calculated as gr. return index return minus price index return

<sup>4</sup> STOXX data from Mar. 19, 2012 to Jul. 31, 2023

## ISTOXX INDICES

## EURO ISTOXX® ENVIRONMENTAL 50 EQUAL WEIGHT INDEX

### Top 10 Components<sup>5</sup>

Company	Supersector	Country	Weight (%)	
UNICREDIT	Banks	Italy	2.42	
BCO SANTANDER	Banks	Spain	2.24	
INTESA SANPAOLO	Banks	<u>Italy</u>	2.22	
STMICROELECTRONICS	Technology	<u>Italy</u>	2.19	
BCO BILBAO VIZCAYA ARGENTARIA	Banks	Spain	2.15	
ING GRP	Banks	Netherlands	2.14	
KBC GRP	Banks	Belgium	2.13	
GRP SOCIETE GENERALE	Banks	France	2.12	
MICHELIN	Automobiles & Parts	France	2.12	
AKZO NOBEL	Chemicals	Netherlands	2.11	

<sup>5</sup> Based on the composition as of Jul. 31, 2023