# EURO STOXX® CONSUMER PRODUCTS AND SERVICES 30-15 INDEX

#### **Index description**

The STOXX Supersector indices track supersectors of the relevant benchmark index. There are 20 supersectors according to the Industry Classification Benchmark (ICB). Companies are categorized according to their primary source of revenue. The following supersectors are available:

Technology, Telecommunications, Health Care, Banks, Financial Services, Insurance, Real Estate, Automobiles and Parts, Consumer Products and Services, Media, Retail, Travel and Leisure, Food, Beverage and Tobacco, Personal Care, Drug and Grocery Stores, Construction and Materials, Industrial Goods and Services, Basic Resources, Chemicals, Energy, Utilities.

#### **Key facts**

»Categorization according to their primary source of revenue guarantees an accurate classification of companies in their respective business environments

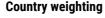
»Component capping ensures that no component can dominate the index

#### **Descriptive statistics**

Index	Market cap (EUR bn.)			Components (EUR bn.)			Component weight (%)		Turnover (%)
	Full	Free-float	Mean	Median	Largest	Smallest	Largest	Smallest	Last 12 months
EURO STOXX Consumer Products and Services 30-15 Index	725.3	305.5	21.8	9.8	89.7	2.6	29.4	0.9	9.3
EURO STOXX Index	7,285.7	5,181.0	17.8	7.1	262.9	1.6	5.1	0.0	2.9

100.0% Consumer Products & Services

#### Supersector weighting (top 10)





#### Risk and return figures<sup>1</sup>

Index returns				R	Return (%)			An	nualized re	turn (%)
	Last month	YTD	1Y	3Y	5Y	Last month	YTD	1Y	3Y	5Y
EURO STOXX Consumer Products and Services 30-15 Index	0.8	25.0	18.8	50.9	78.5	N/A	N/A	18.9	14.9	12.4
EURO STOXX Index	1.9	14.7	14.7	34.8	20.6	N/A	N/A	14.8	10.6	3.9
Index volatility and risk	Annualized volatility (%)  Annualized Sharpe						rpe ratio²			
EURO STOXX Consumer Products and Services 30-15 Index	26.0	22.1	24.4	24.1	24.0	N/A	N/A	0.7	0.5	0.5
EURO STOXX Index	14.5	14.4	16.0	17.9	19.9	N/A	N/A	0.8	0.5	0.2
Index to benchmark		Correlation							Tracking	error (%)
EURO STOXX Consumer Products and Services 30-15 Index	0.9	0.8	0.8	0.8	0.9	14.6	13.0	14.0	13.1	12.5
Index to benchmark	Beta Ann						Annuali	zed inform	ation ratio	
EURO STOXX Consumer Products and Services 30-15 Index	1.6	1.3	1.3	1.1	1.0	-0.9	1.2	0.3	0.3	0.6

 $<sup>^{\</sup>mathrm{1}}$  For information on data calculation, please refer to STOXX <u>calculation reference guide</u>

(EUR, price), all data as of Jul. 31, 2023



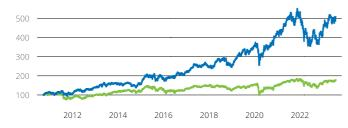
<sup>&</sup>lt;sup>2</sup> Based on EURIBOR1M

## **EURO STOXX® CONSUMER PRODUCTS AND SERVICES 30-15**

#### Fundamentals (for last 12 months)

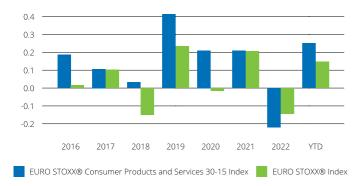
Index	Price/earnings incl. negative		Price/earnings excl. negative		Price/ Divide book yield (%		Price/ sales	Price/ cash flow	
	Trailing	Projected	Trailing	Projected	Trailing	Trailing	Trailing	Trailing	
EURO STOXX Consumer Products and Services 30-15 Index	49.2	33.6	29.0	26.6	5.9	1.3	2.9	30.7	
EURO STOXX Index	15.4	12.5	13.5	12.2	1.7	2.9	1.1	10.6	

#### Performance and annual returns4



EURO STOXX® Consumer Products and Services 30-15 Index

EURO STOXX® Index



#### **Versions and symbols**

Index		ISIN	Symbol	Bloomberg	Reuters
Gross Return	EUR	CH0462353704	SXC3GR		.SXC3GR
Net Return	EUR	CH0462353720	SXC3R	SXC3R INDEX	.SXC3R
Price	EUR	CH0462353712	SXC3P	SXC3P INDEX	.SXC3P
Gross Return	USD	CH0462353738	SXC3GV		.SXC3GV
Net Return	USD	CH0462353753	SXC3V	SXC3V INDEX	.SXC3V
Price	USD	CH0462353746	SXC3L	SXC3L INDEX	.SXC3L

Complete list available here: www.stoxx.com/data/vendor\_codes.htm

#### Methodology

Indices from the relevant benchmark index are categorized according to their primary source of revenue. The largest stocks in each supersector are chosen according to free-float market cap. The detailed methodology including the calculation formula can be found in our rulebook: http://www.stoxx.com/indices/rulebooks.html

#### **Quick facts**

Weighting	Free-float market cap
Cap factor	None except for the STOXX Europe 600 Supersectors, EURO STOXX
No. of components	Variable
Review frequency	Quarterly
Calculation/distribution	realtime 15 sec
Calculation hours	09:00 CET 18:00 CET
Base value/base date	100 as of Jun. 18, 2010
History	Jun. 18, 2010
Inception date	Sep. 21, 2020

To learn more about the inception date, the currency, the calculation hours and historical values, please see our data vendor code sheet.

#### CONTACT DETAILS

STOXX customer support | P +41 43 430 7272 | customersupport@stoxx.com | https://qontigo.com/support/

#### DISCLAIMER

STOXX, Deutsche Boerse Group (DBAG) and their licensors, research partners or data providers do not make any warranties or representations, express or implied, with respect to the timeliness, sequence, accuracy, completeness, currentness, merchantability, quality or fitness for any particular purpose of its index data and exclude any liability in connection therewith. STOXX, DBAG and their licensors, research partners or data providers are not providing investment advice through the publication of indices or in connection therewith. In particular, the inclusion of a company in an index, its weighting, or the exclusion of a company from an index, does not in any way reflect an opinion of STOXX, DBAG or their licensors, research partners or data providers on the merits of that company. Financial instruments based on the STOXX® indices, DAX® indices or on any other indices supported by STOXX are in no way sponsored, endorsed, sold or promoted by STOXX, DBAG or their licensors, research partners or data providers.

#### BACKTESTED PERFORMANCE

This document contains index performance data based on backtesting, i.e. calculations of how the index might have performed prior to launch if it had existed using the same index methodology and based on historical constituents. Backtested performance information is purely hypothetical and is provided in this document solely for information purposes. Backtested performance does not represent actual performance and should not be interpreted as an indication of actual performance.

#### CUSTOMIZATION

The index can be used as a basis for the definition of STOXX® Customized Indices, which can be tailored to specific client or mandate needs. STOXX offers customization in almost unlimited forms for example in terms of component selection, weighting schemes and personalized calculation methodologies.

<sup>3</sup> Net dividend yield is calculated as net return index return minus price index return

<sup>4</sup> STOXX data from Sep. 17, 2010 to Jul. 31, 2023

(EUR, price), all data as of Jul. 31, 2023

#### SUPERSECTOR INDICES

# EURO STOXX® CONSUMER PRODUCTS AND SERVICES 30-15 INDEX

### Top 10 Components<sup>5</sup>

Company	Supersector	Country	Weight (%)	
LVMH MOET HENNESSY	Consumer Products & Services	France	29.37	
HERMES INTERNATIONAL	Consumer Products & Services	France	15.01	
L'OREAL	Consumer Products & Services	France	14.90	
Kering	Consumer Products & Services	France	12.33	
ADIDAS	Consumer Products & Services	Germany	10.02	
MONCLER	Consumer Products & Services	Italy	4.51	
HENKEL PREF	Consumer Products & Services	Germany	3.74	
DELIVERY HERO	Consumer Products & Services	Germany	2.68	
PUMA	Consumer Products & Services	Germany	2.05	
HUGO BOSS	Consumer Products & Services	Germany	1.43	

<sup>5</sup> Based on the composition as of Jul. 31, 2023