## **EURO STOXX® ESG-X & EX NUCLEAR POWER MOMENTUM INDEX**

#### **Index description**

The EURO STOXX ESG-X & Ex Nuclear Power Single Factor Indices are constructed on the EURO STOXX® Index with standardized ESG exclusion screens applied for Global Compact Principles, Controversial Weapons, Thermal Coal, Nuclear Power and Tobacco Producers. The objective is to extract the following factor risk premia: Value (Earnings Yield and Value), Quality (Leverage and Profitability) and Medium-term Momentum, while controlling for risk and focusing on tradability. The weighting is determined by a single-factor optimization process.

#### **Key facts**

»Constructed on the EURO STOXX Index with standardized ESG exclusion screens applied for Global Compact Principles, Controversial Weapons, Thermal Coal, Nuclear Power and Tobacco Producers.

»The screens are based on responsible policies and aim to reduce reputational and idiosyncratic risks.

»Screening provided by award-winning ESG data provider Sustainalytics.

»The objective is to extract the following factor risk premia: Value (Earnings Yield and Value), quality (Leverage and Profitability) and Medium-term Momentum, while controlling for risk and focusing on tradability.

»Optimization provided by award-winning partner Axioma.

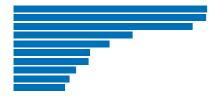
»The weighting is determined by a single-factor optimization process.

»Suitable as underlying for passive funds, ETFs, structured products and listed derivatives.

#### **Descriptive statistics**

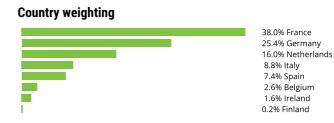
Index	Market cap (USD bn.)		Components (USD bn.)			Component weight (%)		Turnover (%)	
	Full	Free-float	Mean	Median	Largest	Smallest	Largest	Smallest	Last 12 months
EURO STOXX ESG-X & Ex Nuclear Power Momentum Index	N/A	117.4	2.0	1.3	8.9	0.1	7.6	0.1	43.4
EURO STOXX Index	8,032.2	5,711.7	19.6	7.9	289.2	1.8	5.1	0.0	2.9

#### Supersector weighting (top 10)



## 15.3% Technology 15.2% Banks

- 14.1% Consumer Products & Services 9.4% Industrial Goods & Services 7.6% Health Care
- 6.0% Utilities
- 5.9% Energy 4.9% Food, Beverage & Tobacco 4.4% Automobiles & Parts
- 4.0% Construction & Materials



#### Risk and return figures<sup>1</sup>

Index returns				R	eturn (%)			Anı	nualized re	turn (%)
	Last month	YTD	1Y	3Y	5Y	Last month	YTD	1Y	зү	5Y
EURO STOXX ESG-X & Ex Nuclear Power Momentum Index	3.8	23.5	26.8	39.0	47.0	N/A	N/A	27.0	11.7	8.1
EURO STOXX Index	3.2	21.8	28.1	37.2	31.4	N/A	N/A	28.3	11.2	5.7
Index volatility and risk	Annualized volatility (%)  Annualized Sharpe							pe ratio <sup>2</sup>		
EURO STOXX ESG-X & Ex Nuclear Power Momentum Index	18.2	18.5	21.4	21.3	21.9	N/A	N/A	1.1	0.5	0.4
EURO STOXX Index	17.4	18.6	21.8	21.9	22.7	N/A	N/A	1.1	0.5	0.2
Index to benchmark		Correlation Trackin					Tracking	error (%)		
EURO STOXX ESG-X & Ex Nuclear Power Momentum Index	1.0	1.0	1.0	1.0	1.0	3.0	3.8	3.7	4.9	4.6
Index to benchmark					Beta			Annualiz	zed informa	tion ratio
EURO STOXX ESG-X & Ex Nuclear Power Momentum Index	1.0	1.0	1.0	1.0	0.9	2.4	0.6	-0.3	0.0	0.4

<sup>&</sup>lt;sup>1</sup> For information on data calculation, please refer to STOXX calculation reference guide

(USD, gross return), all data as of Jul. 31, 2023



<sup>&</sup>lt;sup>2</sup> Based on EURIBOR1M

## EURO STOXX® ESG-X & EX NUCLEAR POWER MOMENTUM

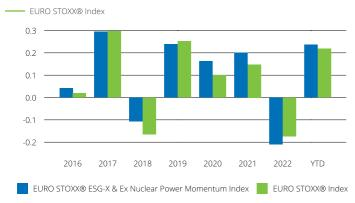
#### Fundamentals (for last 12 months)

Index		rice/earnings incl. negative		rice/earnings excl. negative	Price/ book	Dividend yield (%) <sup>3</sup>	Price/ sales	Price/ cash flow
	Trailing	Projected	Trailing	Projected	Trailing	Trailing	Trailing	Trailing
EURO STOXX ESG-X & Ex Nuclear Power Momentum Index	14.5	11.8	13.1	11.6	1.7	4.2	1.2	10.5
EURO STOXX Index	15.4	12.5	13.5	12.2	1.7	4.1	1.1	10.6

#### Performance and annual returns4







#### Methodology

The EURO STOXX ESG-X & Ex Nuclear Power Single Factor Indices are constructed on the EURO STOXX Index with standardized ESG exclusion screens applied for Global Compact Principles, Controversial Weapons, Thermal Coal, Nuclear Power and Tobacco Producers. The objective is to extract the following factor risk premia: Value (Earnings Yield and Value), Quality (Leverage and Profitability) and Medium-term Momentum, while controlling for risk and focusing on tradability. The weighting is determined by a single-factor optimization process. The index is reviewed quarterly.

The EURO STOXX ESG-X & Ex Nuclear Power Single Factor optimization is performed using Axioma's Portfolio Optimization software. This portfolio construction tool includes a Second-Order Cone optimization engine as well as a Branch-and-Bound algorithm for combinatorial problems that has been specialized for financial problems. Risk predictions are made using Axioma's European, Medium-Horizon, Equity Fundamental Factor Risk Model.

#### Versions and symbols

Index		ISIN	Symbol	Bloomberg	Reuters
Gross Return	EUR	CH0459297666	SXEXMMEG	SXEXMMEG INDEX	.SXEXMMEG
Net Return	EUR	CH0459297815	SXEXMMEN	SXEXMMEN INDEX	.SXEXMMEN
Price	EUR	CH0459297617	SXEXMMEP	SXEXMMEP INDEX	.SXEXMMEP
Gross Return	USD	CH0459297633	SXEXMMUG		.SXEXMMUG
Net Return	USD	CH0459297781	SXEXMMUN	_	.SXEXMMUN
Price	USD	CH0459297864	SXEXMMUP		.SXEXMMUP

#### **Quick facts**

Optimized
4.5% / 8% / 35%
Variable
Quarterly
realtime 15 sec
09:00:00 18:00:00
100 as of Mar. 19, 2012
100 as of Mar. 19, 2012
Jan. 30, 2019

To learn more about the inception date, the currency, the calculation hours and historical values, please

#### CONTACT DETAILS

STOXX customer support | P +41 43 430 7272 | customersupport@stoxx.com | https://gontigo.com/support/

STOXX, Deutsche Boerse Group (DBAG) and their licensors, research partners or data providers do not make any warranties or representations, express or implied, with respect to the timeliness, sequence, accuracy, completeness, currentness, merchantability, quality or fitness for any particular purpose of its index data and exclude any liability in connection therewith. STOXX, DBAG and their licensors, research partners or data providers are not providing investment advice through the publication of indices or in connection therewith. In particular, the inclusion of a company in an index, its weighting, or the exclusion of a company from an index, does not in any way reflect an opinion of STOXX, DBAG or their licensors, research partners or data providers on the merits of that company. Financial instruments based on the STOXX® indices, DAX® indices or on any other indices supported by STOXX are in no way sponsored, endorsed, sold or promoted by STOXX, DBAG or their licensors, research partners or data providers.

#### **BACKTESTED PERFORMANCE**

This document contains index performance data based on backtesting, i.e. calculations of how the index might have performed prior to launch if it had existed using the same index methodology and based on historical constituents. Backtested performance information is purely hypothetical and is provided in this document solely for information purposes. Backtested performance does not represent actual performance and should not be interpreted as an indication of actual performance.

#### CUSTOMIZATION

The index can be used as a basis for the definition of STOXX® Customized Indices, which can be tailored to specific client or mandate needs. STOXX offers customization in almost unlimited forms for example in terms of component selection, weighting schemes and personalized calculation methodologies

<sup>4</sup> STOXX data from Mar. 19, 2012 to Jul. 31, 2023

(USD, gross return), all data as of Jul. 31, 2023

<sup>&</sup>lt;sup>3</sup> gr. div. yield is calculated as gr. return index return minus price index return

# STRATEGY INDICES EURO STOXX® ESG-X & EX NUCLEAR POWER MOMENTUM INDEX

### Top 10 Components<sup>5</sup>

Company	Supersector	Country	Weight (%)	
L'OREAL	Consumer Products & Services	France		
BE SEMICONDUCTOR	Technology	Netherlands	6.50	
LVMH MOET HENNESSY	Consumer Products & Services	France	5.38	
ING GRP	Banks	Netherlands	5.15	
DEUTSCHE POST	Industrial Goods & Services	Germany	4.49	
UNICREDIT	Banks	Italy	4.31	
MERCK	Health Care	Germany	3.63	
SAP	Technology	Germany	3.23	
SAINT GOBAIN	Construction & Materials	France	3.22	
IBERDROLA	Utilities	Spain	2.97	

<sup>5</sup> Based on the composition as of Jul. 31, 2023