STOXX® KUWAIT SMALL CAP INDEX

Index description

The STOXX Kuwait Small Cap Index is a broad market cap weighted index designed to represent the performance of the Small Cap companies from Kuwait covering approximately 15% of investable market capitalization. STOXX Kuwait Small Cap Index is suitable for global investment products which include funds, exchange traded funds, and derivatives and can also be used for further building block approach strategies when appropriate. It follows a robust and modular framework which enables investors to utilize this index for a variety of investment objectives whilst using a consistent approach. It is derived from STOXX World Equity Index series and its countries follow the STOXX World Country Classification Framework.

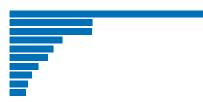
Key facts

- »Broad, yet liquid coverage of Small cap companies that supports clients' global investment decisions whilst avoiding home biases.
- »A consistent and transparent methodology which fully embraces global standards of governance.
- »Can serve as a basis for numerous derived strategies.
- »Constructed using STOXX World Methodology.
- »Its countries follow the STOXX World Country classification framework.

Descriptive statistics

Index	Market cap (USD bn.)		Components (USD bn.)			Component weight (%)		Turnover (%)	
	Full	Free-float	Mean	Median	Largest	Smallest	Largest	Smallest	Last 12 months
STOXX Kuwait Small Cap Index	23.3	12.7	0.5	0.4	1.2	0.1	9.4	1.1	12.0
STOXX Emerging Markets All Cap Index	14,729.6	8,136.6	1.6	0.3	449.0	0.0	5.5	0.0	7.6

Supersector weighting (top 10)



33.3% Financial Services 14.0% Real Estate

14.0% Banks

9.0% Consumer Products & Services 7.5% Chemicals

6.5% Industrial Goods & Services

4.9% Telecommunications 3.8% Travel & Leisure

3.1% Retail

2.8% Utilities

Country weighting

100.0% Kuwait

Risk and return figures¹

Index returns				F	Return (%)			Anı	nualized re	turn (%)
	Last month	YTD	1Y	3Y	5Y	Last month	YTD	1Y	зү	5Y
STOXX Kuwait Small Cap Index	2.9	3.6	N/A	N/A	N/A	N/A	N/A	N/A	N/A	N/A
STOXX Emerging Markets All Cap Index	3.8	5.8	3.2	8.4	5.2	N/A	N/A	3.1	2.7	1.0
Index volatility and risk		Annualized volatility (%)						Annu	alized Shar	pe ratio ²
STOXX Kuwait Small Cap Index	6.6	9.9	13.2	13.2	N/A	N/A	N/A	-0.5	-0.5	N/A
STOXX Emerging Markets All Cap Index	11.7	11.7	15.0	16.4	17.5	N/A	N/A	-0.0	0.1	0.1
Index to benchmark		Correlation							Tracking	error (%)
STOXX Kuwait Small Cap Index	-0.1	0.2	0.4	0.4	N/A	13.5	13.7	16.2	16.2	N/A
Index to benchmark					Beta			Annualiz	zed informa	ation ratio
STOXX Kuwait Small Cap Index	-0.0	0.2	0.3	0.3	N/A	-0.9	-0.4	-1.0	-1.0	N/A

¹ For information on data calculation, please refer to STOXX <u>calculation reference guide</u>

(USD, net return), all data as of Jun. 30, 2023



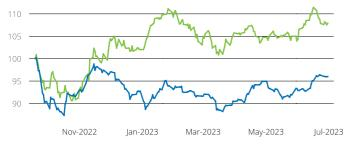
² Based on EURIBOR1M

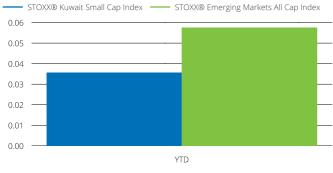
STOXX® KUWAIT SMALL CAP INDEX

Fundamentals (for last 12 months)

Index	Price/earnings incl. negative		Price/earnings excl. negative		Price/ book	Dividend yield (%) ³	Price/ sales	Price/ cash flow
	Trailing	Projected	Trailing	Projected	Trailing	Trailing	Trailing	Trailing
STOXX Kuwait Small Cap Index	N/A	0.0	N/A	N/A	N/A	N/A	N/A	N/A
STOXX Emerging Markets All Cap Index	14.1	12.9	11.8	12.2	1.5	2.5	0.7	1.3

Performance and annual returns4





STOXX® Kuwait Small Cap Index STOXX® Emerging Markets All Cap Index

Methodology

The STOXX Kuwait Small Cap Index is a broad market cap weighted index designed to represent the performance of the Small Cap companies from Kuwait covering approximately 15% of investable market capitalization. STOXX Kuwait Small Cap Index is suitable for global investment products which include funds, exchange traded funds, and derivatives and can also be used for further building block approach strategies when appropriate. It follows a robust and modular framework which enables investors to utilize this index for a variety of investment objectives whilst using a consistent approach. It is derived from STOXX World Equity Index series and its countries follow the STOXX World Country Classification Framework.

Versions and symbols

Index		ISIN	Symbol	Bloomberg	Reuters
Gross Return	EUR	CH1169658304	SWKWSCGR		.SWKWSCGR
Net Return	EUR	CH1169658296	SWKWSCR		.SWKWSCR
Price	EUR	CH1169658312	SWKWSCP		.SWKWSCP
Gross Return	USD	CH1169658270	SWKWSCGV		.SWKWSCGV
Net Return	USD	CH1169658262	SWKWSCV		.SWKWSCV
Price	USD	CH1169658288	SWKWSCL		.SWKWSCL

Complete list available here: www.stoxx.com/data/vendor_codes.html

Quick facts

Weighting	Free-float market capitalization
Cap factor	N/A
No. of components	Variable
Review frequency	Semi Annual
Calculation/distribution	Realtime 15 sec
Calculation hours	00:00:00 22:15:00
Base value/base date	1000 as of September. 19, 2022
History	Available from Sep. 19, 2022
Inception date	November. 16, 2022

To learn more about the inception date, the currency, the calculation hours and historical values, please see our data vendor code sheet.

CONTACT DETAILS

STOXX customer support | P +41 43 430 7272 | customersupport@stoxx.com | https://qontigo.com/support/

DISCLAIMER

STOXX, Deutsche Boerse Group (DBAG) and their licensors, research partners or data providers do not make any warranties or representations, express or implied, with respect to the timeliness, sequence, accuracy, completeness, currentness, merchantability, quality or fitness for any particular purpose of its index data and exclude any liability in connection therewith. STOXX, DBAG and their licensors, research partners or data providers are not providing investment advice through the publication of indices or in connection therewith. In particular, the inclusion of a company in an index, its weighting, or the exclusion of a company from an index, does not in any way reflect an opinion of STOXX, DBAG or their licensors, research partners or data providers.

On the provider of the partners or data providers.

On the provider of the partners or data providers.

On the provider of the partners or data providers.

BACKTESTED PERFORMANCE

This document contains index performance data based on backtesting, i.e. calculations of how the index might have performed prior to launch if it had existed using the same index methodology and based on historical constituents. Backtested performance information is purely hypothetical and is provided in this document solely for information purposes. Backtested performance does not represent actual performance and should not be interpreted as an indication of actual performance.

CUSTOMIZATION

The index can be used as a basis for the definition of STOXX® Customized Indices, which can be tailored to specific client or mandate needs. STOXX offers customization in almost unlimited forms for example in terms of component selection, weighting schemes and personalized calculation methodologies.

³ Net dividend yield is calculated as net return index return minus price index return

4 STOXX data from Sep. 19, 2022 to Jun. 30, 2023

(USD, net return), all data as of Jun. 30, 2023

STOXX® KUWAIT SMALL CAP INDEX

Top 10 Components⁵

Company	Supersector	Country	Weight (%)	
NATIONAL INDUSTRIES GROUP HOLD	Financial Services	Kuwait	9.35	
HUMAN SOFT HOLDING	Consumer Products & Services	Kuwait	9.00	
BOUBYAN PETROCHEM	Chemicals	Kuwait	7.48	
KUWAIT INVPRJS	Financial Services	Kuwait	7.04	
GULF FINANCE HOUSE (KUW)	Financial Services	Kuwait	6.18	
WARBABANK	Banks	Kuwait	5.96	
SALHIAH REAL ESTATE	Real Estate	Kuwait	5.93	
KUWAIT TELECOMMUNICATIONS	Telecommunications	Kuwait	4.93	
BOURSA KUWAIT SECURITIES COMPA	Financial Services	Kuwait	4.74	
AL-AHLI BANK OF KUWAIT	Banks	Kuwait	4.67	

Based on the composition as of Jun. 30, 2023