## STOXX® SOUTH AFRICA LARGE CAP INDEX

### **Index description**

The STOXX South Africa Large Cap Index is a broad market cap weighted index designed to represent the performance of the Large Cap companies from South Africa covering approximately 70% of investable market capitalization. STOXX South Africa Large Cap Index is suitable for global investment products which include funds, exchange traded funds, and derivatives and can also be used for further building block approach strategies when appropriate. It follows a robust and modular framework which enables investors to utilize this index for a variety of investment objectives whilst using a consistent approach. It is derived from STOXX World Equity Index series and its countries follow the STOXX World Country Classification Framework.

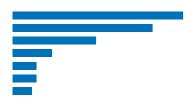
### **Key facts**

- »Broad, yet liquid coverage of Large cap companies that supports clients' global investment decisions whilst avoiding home biases.
- »A consistent and transparent methodology which fully embraces global standards of governance.
- »Can serve as a basis for numerous derived strategies.
- »Constructed using STOXX World Methodology.
- »Its countries follow the STOXX World Country classification framework.

### **Descriptive statistics**

Index	Market cap (USD bn.)			Components (USD bn.)			Component weight (%)		Turnover (%)
	Full	Free-float	Mean	Median	Largest	Smallest	Largest	Smallest	Last 12 months
STOXX South Africa Large Cap Index	209.9	121.9	8.1	5.9	34.1	2.2	28.0	1.8	3.3
STOXX Emerging Markets Large Cap Index	10,343.3	5,802.1	6.7	1.9	449.0	0.0	7.7	0.0	22.7

### Supersector weighting (top 10)



## **Country weighting**

34.1% Banks 28.0% Technology 16.7% Basic Resources 7.8% Telecommunications 4.8% Personal Care, Drug & Grocery Stores

3.8% Insurance

### Risk and return figures<sup>1</sup>

Index returns				R	eturn (%)			Anr	nualized re	turn (%)
	Last month	YTD	1Y	3Y	5Y	Last month	YTD	1Y	зү	5Y
STOXX South Africa Large Cap Index	10.7	-4.5	-0.6	13.3	-14.9	N/A	N/A	-0.6	4.2	-3.2
STOXX Emerging Markets Large Cap Index	3.6	5.1	1.5	4.0	5.5	N/A	N/A	1.5	1.3	1.1
Index volatility and risk	Annualized volatility (%) Annualized Sharp						pe ratio <sup>2</sup>			
STOXX South Africa Large Cap Index	25.6	25.9	31.3	29.6	32.8	N/A	N/A	-0.1	0.1	-0.0
STOXX Emerging Markets Large Cap Index	12.9	12.9	16.3	17.7	18.4	N/A	N/A	-0.1	0.0	0.1
Index to benchmark		Correlation						Tracking	error (%)	
STOXX South Africa Large Cap Index	0.8	0.6	0.5	0.6	0.7	18.3	21.0	27.5	23.6	24.2
Index to benchmark					Beta			Annualiz	ed informa	tion ratio
STOXX South Africa Large Cap Index	1.6	1.2	0.9	1.0	1.2	4.3	-0.9	-0.1	0.1	-0.1

<sup>&</sup>lt;sup>1</sup> For information on data calculation, please refer to STOXX <u>calculation reference guide</u>

(USD, gross return), all data as of Jun. 30, 2023

100.0% South Africa



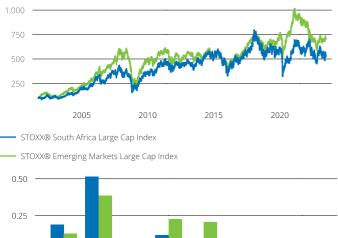
<sup>&</sup>lt;sup>2</sup> Based on EURIBOR1M

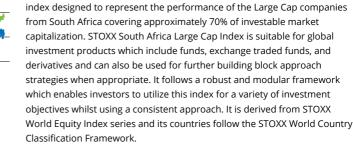
## STOXX® SOUTH AFRICA LARGE CAP INDEX

### Fundamentals (for last 12 months)

Index		rice/earnings incl. negative		rice/earnings excl. negative	Price/ book	Dividend yield (%) <sup>3</sup>	Price/ sales	Price/ cash flow
	Trailing	Projected	Trailing	Projected	Trailing	Trailing	Trailing	Trailing
STOXX South Africa Large Cap Index	12.7	13.2	12.7	13.2	2.5	4.1	2.1	682.0
STOXX Emerging Markets Large Cap Index	13.0	12.8	12.1	12.4	1.6	3.0	0.8	22.8

### Performance and annual returns4





Methodology

## -0.25 2016 2022 STOXX® South Africa Large Cap Index STOXX® Emerging Markets Large Cap Index

### Versions and symbols

Index		ISIN	Symbol	Bloomberg	Reuters
Gross Return	EUR	CH1213338499	SWZALCGR	-	.SWZALCGR
Net Return	EUR	CH1213338481	SWZALCR		.SWZALCR
Price	EUR	CH1213338507	SWZALCP	-	.SWZALCP
Gross Return	USD	CH1213338465	SWZALCGV		.SWZALCGV
Net Return	USD	CH1213338457	SWZALCV		.SWZALCV
Price	USD	CH1213338473	SWZALCL		.SWZALCL

### **Quick facts**

Free-float market capitalization
N/A
Variable
Semi Annual
Realtime 15 sec
00:00:00 22:15:00
1000 as of September. 24, 2001
Available from Sep. 24, 2001
November. 16, 2022

The STOXX South Africa Large Cap Index is a broad market cap weighted

To learn more about the inception date, the currency, the calculation hours and historical values, please

#### CONTACT DETAILS

STOXX customer support | P +41 43 430 7272 | customersupport@stoxx.com | https://gontigo.com/support/

STOXX, Deutsche Boerse Group (DBAG) and their licensors, research partners or data providers do not make any warranties or representations, express or implied, with respect to the timeliness, sequence, accuracy, completeness, currentness, merchantability, quality or fitness for any particular purpose of its index data and exclude any liability in connection therewith. STOXX, DBAG and their licensors, research partners or data providers are not providing investment advice through the publication of indices or in connection therewith. In particular, the inclusion of a company in an index, its weighting, or the exclusion of a company from an index, does not in any way reflect an opinion of STOXX, DBAG or their licensors, research partners or data providers on the merits of that company. Financial instruments based on the STOXX® indices, DAX® indices or on any other indices supported by STOXX are in no way sponsored, endorsed, sold or promoted by STOXX, DBAG or their licensors, research partners or data providers.

### **BACKTESTED PERFORMANCE**

This document contains index performance data based on backtesting, i.e. calculations of how the index might have performed prior to launch if it had existed using the same index methodology and based on historical constituents. Backtested performance information is purely hypothetical and is provided in this document solely for information purposes. Backtested performance does not represent actual performance and should not be interpreted as an indication of actual performance.

### CUSTOMIZATION

The index can be used as a basis for the definition of STOXX® Customized Indices, which can be tailored to specific client or mandate needs. STOXX offers customization in almost unlimited forms for example in terms of component selection, weighting schemes and personalized calculation methodologies.

<sup>3</sup> gr. div. yield is calculated as gr. return index return minus price index return

<sup>4</sup> STOXX data from Sep. 24, 2001 to Jun. 30, 2023

(USD, gross return), all data as of Jun. 30, 2023

# STOXX® SOUTH AFRICA LARGE CAP INDEX

## Top 10 Components<sup>5</sup>

Company	Supersector	Country	Weight (%)	
Naspers Ltd	Technology	South Africa	27.99	
FirstRand Ltd	Banks	South Africa	13.13	
Standard Bank Group Ltd/South	Banks	South Africa	8.55	
CAPITEC BANK	Banks	South Africa	6.26	
ABSA GROUP LTD	Banks	South Africa	6.18	
MTN Group Ltd	Telecommunications	South Africa	6.04	
Gold Fields Ltd	Basic Resources	South Africa	5.42	
BidCorp Ltd	Personal Care, Drug & Grocery Stores	South Africa	4.81	
Sasol Ltd	Chemicals	South Africa	4.74	
AngloGold Ashanti Ltd	Basic Resources	South Africa	4.14	

<sup>5</sup> Based on the composition as of Jun. 30, 2023