## STOXX® EUROPE 600 OPTIMISED UTILITIES INDEX

#### **Index description**

The STOXX Europe 600 Optimised Supersector Indices are derived from the STOXX Europe 600 Index, which comprises 600 of the largest European stocks by free-float market cap. Index components are selected by equity turnover value (three-month average daily turnover value - 3-month ADTV) and availability to borrow (based on the average data over seven trading days, as provided by data explorers in EUR). The EURO STOXX Optimised Banks is derived from the STOXX Europe 600 Optimised Banks Index and covers Eurozone companies.

### **Key facts**

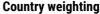
- » Indices which use liquidity and stock borrowing as explicit factors in constituent selection to ensure tradability for long and short positions. Filters based on liquidity and availability to borrow are applied at the supersector level.
- » A sector-dependent liquidity factor reduces the weighting of those components whose average daily turnover, as a fraction of the free-float market cap, is above the supersector average. This liquidity weighting methodology enhances the tradability of each index while retaining the freefloat market cap weighting across the larger, more liquid stocks.
- » Single stock weighting caps produce hedging tools that reduce idiosyncratic single-stock exposures, decrease volatility and improve diversification. These percentage weighting caps are defined based on the number of index components to ensure relevance across a heterogeneous group of supersectors.

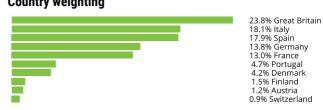
#### **Descriptive statistics**

Index	Market cap (EUR bn.)		Components (EUR bn.)		Component weight (%)		Turnover (%)		
	Full	Free-float	Mean	Median	Largest	Smallest	Largest	Smallest	Last 12 months
STOXX Europe 600 Optimised Utilities Index	571.3	401.9	14.4	7.6	52.6	1.9	13.1	0.5	11.7
STOXX Europe 600 Index	12,633.5	9,875.3	16.5	5.7	294.3	1.3	3.0	0.0	3.4









#### Risk and return figures<sup>1</sup>

Index returns				R	eturn (%)			An	nualized re	turn (%)
	Last month	YTD	1Y	3Y	5Y	Last month	YTD	1Y	зү	5Y
STOXX Europe 600 Optimised Utilities Index	2.6	11.7	16.3	24.0	56.1	N/A	N/A	16.4	7.5	9.4
STOXX Europe 600 Index	2.4	10.9	16.5	38.0	37.7	N/A	N/A	16.6	11.4	6.7
Index volatility and risk		Annualized volatility (%) Annualized Sharpe ra						pe ratio²		
STOXX Europe 600 Optimised Utilities Index	9.7	12.2	16.6	17.6	19.3	N/A	N/A	0.7	0.4	0.5
STOXX Europe 600 Index	10.3	12.3	14.5	15.7	17.9	N/A	N/A	0.8	0.7	0.4
Index to benchmark		Correlation Tracking e					error (%)			
STOXX Europe 600 Optimised Utilities Index	0.6	0.5	0.6	0.7	0.7	9.2	11.6	13.1	13.3	13.3
Index to benchmark		Beta Annualized information					tion ratio			
STOXX Europe 600 Optimised Utilities Index	0.6	0.5	0.7	0.8	0.8	0.2	0.1	-0.1	-0.3	0.1

<sup>&</sup>lt;sup>1</sup> For information on data calculation, please refer to STOXX <u>calculation reference guide</u>

(EUR, net return), all data as of Jun. 30, 2023



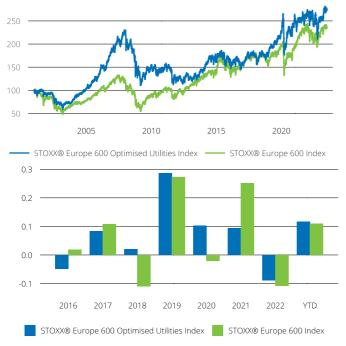
<sup>&</sup>lt;sup>2</sup> Based on EURIBOR1M

## STOXX® EUROPE 600 OPTIMISED UTILITIES INDEX

#### Fundamentals (for last 12 months)

Index	Price/earnings incl. negative		Price/earnings excl. negative		Price/ book	Dividend yield (%) <sup>3</sup>	Price/ sales	Price/ cash flow	
	Trailing	Projected	Trailing	Projected	Trailing	Trailing	Trailing	Trailing	
STOXX Europe 600 Optimised Utilities Index	21.6	12.4	21.6	12.4	1.7	4.6	0.6	-289.6	
STOXX Europe 600 Index	15.7	13.2	13.8	12.9	1.9	3.1	1.2	7.1	

#### Performance and annual returns4



### Methodology

All STOXX Europe 600 stocks, excluding stocks from Greece and Iceland, are eligible. Equity turnover and the availability of funds to borrow are calculated for each eligible company:

Equity turnover: 3-month ADTV in EUR.

Availability of funds to borrow: based on averaged data over seven trading days, as provided by Data Explorers in EUR. The 30 least liquid and the 30 hardest to borrow stocks are deleted, starting with the smallest, considering the following conditions:

- » At least 10 stocks must remain in the relevant supersector
- » The combined free-float market cap of the excluded stocks from a particular supersector must not exceed 20%.

The detailed methodology, including calculation formula and full requirements, can be found in our rulebook: www.stoxx.com/indices/rulebooks.html

#### Versions and symbols

Index		ISIN	Symbol	Bloomberg	Reuters
Net Return	EUR	CH0100461356	SXO6R	SXO6R INDEX	.SXO6R
Net Return	EUR	CH0100461356	SXO6R	SXO6R INDEX	.SXO6R
Price	EUR	CH0100461349	SXO6P	SXO6P INDEX	.SXO6P
Price	EUR	CH0100461349	SXO6P	SXO6P INDEX	.SXO6P
Net Return	USD	CH0100461364	SXO6V	SXO6V INDEX	.SXO6V
Net Return	USD	CH0100461364	SXO6V	SXO6V INDEX	.SXO6V
Price	USD	CH0100461331	SXO6L	SXO6L INDEX	.SXO6L
Price	USD	CH0100461331	SXO6L	SXO6L INDEX	.SXO6L

Complete list available here: www.stoxx.com/data/vendor\_codes.html

#### **Quick facts**

Weighting	Free-float market cap, subject to liquidity factor (ADTV) and cap
Cap factor	Cap factor of 10%, 15% or 20% depending on the number of
No. of components	Variable
Review frequency	Quarterly (Mar., Jun., Sep., Dec.)
Calculation/distribution	Price and net return (EUR): realtime (every 15 seconds)
Calculation hours	Realtime: 9:00 am - 6:00 pm CET
Base value/base date	1,000 as of Dec. 31, 2000
History	Available daily back to Dec. 31, 2000
Inception date	Jul. 14, 2009

#### CONTACT DETAILS

STOXX customer support | P +41 43 430 7272 | customersupport@stoxx.com | https://gontigo.com/support/

STOXX, Deutsche Börse Group and their licensors, research partners or data providers do not make any warranties or representations, express or implied, with respect to the timeliness, sequence, accuracy, completeness, currentness, merchantability, quality or fitness for any particular purpose of its index data and exclude any liability in connection therewith. STOXX, Deutsche Börse Group and their licensors, research partners or data providers are not providing investment advice through the publication of indices or in connection therewith. In particular, the inclusion of a company in an index, its weighting, or the exclusion of a company from an index, does not in any way reflect an opinion of STOXX, Deutsche Börse Group or their licensors, research partners or data providers on the merits of that company. Financial instruments based on the STOXX® indices, DAX® indices or on any other indices supported by STOXX are in no way sponsored, endorsed, sold or promoted by STOXX, Deutsche Börse Group or their licensors, research partners or data providers.

#### **BACKTESTED PERFORMANCE**

This document contains index performance data based on backtesting, i.e. calculations of how the index might have performed prior to launch if it had existed using the same index methodology and based on historical constituents. Backtested performance information is purely hypothetical and is provided in this document solely for information purposes. Backtested performance does not represent actual performance and should not be interpreted as an indication of actual performance.

#### CUSTOMIZATION

The index can be used as a basis for the definition of STOXX® Customized Indices, which can be tailored to specific client or mandate needs. STOXX offers a wide range of customization, in terms of component selection, weighting schemes and personalized calculation methodologies

<sup>3</sup> Net dividend yield is calculated as net return index return minus price index return

<sup>4</sup> STOXX data from Jan. 02, 2001 to Jun. 30, 2023

(EUR, net return), all data as of Jun. 30, 2023

# OPTIMISED INDICES STOXX® EUROPE 600 OPTIMISED UTILITIES INDEX

## Top 10 Components<sup>5</sup>

Company	Supersector	Country	Weight (%)
ENEL	Utilities	Italy	13.08
IBERDROLA	<u>Utilities</u>	Spain	13.05
NATIONAL GRID	<u>Utilities</u>	Great Britain	10.02
ENGIE	<u>Utilities</u>	France	7.73
RWE	<u>Utilities</u>	Germany	7.36
E.ON	<u>Utilities</u>	Germany	6.47
SCOTTISH & SOUTHERN ENERGY	<u>Utilities</u>	Great Britain	5.90
VEOLIA ENVIRONNEMENT	<u>Utilities</u>	France	5.30
ORSTED	<u>Utilities</u>	Denmark	4.18
EDP ENERGIAS DE PORTUGAL	Utilities	Portugal	3.41

<sup>5</sup> Based on the composition as of Jun. 30, 2023