# STOXX® NORDIC INDEX

#### **Index description**

The STOXX Global 1800 derived benchmark indices are designed to provide a broad yet investable representation of the world's developed markets of Europe, North America and Asia/Pacific, represented by the STOXX Europe 600, the STOXX North America 600 and the STOXX Asia/Pacific 600 indices. The STOXX Global 1800 Index is a combination of all three indices. The EURO STOXX Index, a Eurozone subset, is derived from the STOXX Europe 600, as is the STOXX Nordic, a subset covering the Nordic region (Denmark, Finland, Iceland, Norway and Sweden).

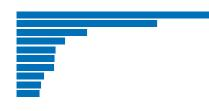
#### **Key facts**

- » Broad and liquid index benchmarks with well-balanced diversification of all regions: Europe, North America and Asia/Pacific are each represented by 600 components
- » Broad number of components
- » Index composition/design strictly rules based, objective and transparent
- » Serve as benchmarks for the relevant regions/actively managed funds
- » Serve as an underlying for a variety of financial products, are used for academic research and receive wide media coverage

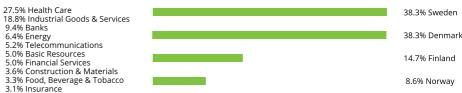
#### **Descriptive statistics**

Index	Market	Market cap (DKK bn.)		Components (DKK bn.)			Component weight (%)		Turnover (%)	
	Full	Free-float	Mean	Median	Largest	Smallest	Largest	Smallest	Last 12 months	
STOXX Nordic Index	11,393.9	8,930.7	71.4	32.0	1831.1	2.6	20.5	0.0	4.0	
STOXX Nordic Total Market Index	14,277.9	10,753.1	19.3	3.3	1,831.1	0.0	17.0	0.0	2.7	

#### Supersector weighting (top 10)



#### Country weighting



#### Risk and return figures<sup>1</sup>

Index returns	Return (%)							Annualized return (%)			
	Last month	YTD	1Y	зү	5Y	Last month	YTD	1Y	зү	5Y	
STOXX Nordic Index	-3.8	3.8	1.1	39.2	53.3	N/A	N/A	1.1	11.7	9.0	
STOXX Nordic Total Market Index	-3.6	3.7	-0.2	40.1	53.3	N/A	N/A	-0.2	12.0	9.0	
Index volatility and risk		Annualized volatility (%)  Annualized Sharpe						pe ratio <sup>2</sup>			
STOXX Nordic Index	14.4	15.5	18.4	18.4	19.1	N/A	N/A	-0.1	0.6	0.5	
STOXX Nordic Total Market Index	14.1	15.8	18.8	18.7	19.4	N/A	N/A	-0.1	0.6	0.4	
Index to benchmark		Correlation							Tracking	error (%)	
STOXX Nordic Index	1.0	1.0	1.0	1.0	1.0	1.4	1.4	1.4	1.2	1.3	
Index to benchmark		Beta Annualized informatio						tion ratio			
STOXX Nordic Index	1.0	1.0	1.0	1.0	1.0	-1.5	0.2	0.9	-0.2	-0.1	

 $<sup>^{\</sup>rm 1}$  For information on data calculation, please refer to STOXX <u>calculation reference guide</u>.

(DKK, gross return), all data as of May 31, 2023



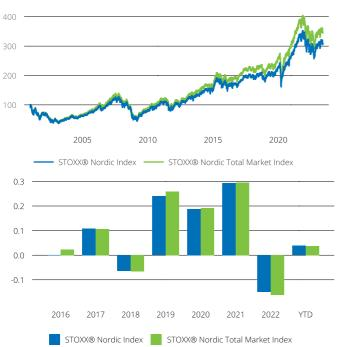
<sup>&</sup>lt;sup>2</sup> Based on EURIBOR1M

## STOXX® NORDIC INDEX

#### Fundamentals (for last 12 months)

Index	Price/earnings incl. negative		Price/earnings excl. negative		Price/ book	Dividend yield (%) <sup>3</sup>	Price/ sales	Price/ cash flow
	Trailing	Projected	Trailing	Projected	Trailing	Trailing	Trailing	Trailing
STOXX Nordic Index	19.7	18.2	17.0	18.1	2.8	2.6	2.3	10.2
STOXX Nordic Total Market Index	20.2	18.2	16.7	17.9	2.6	2.7	1.9	10.3

#### Performance and annual returns4



#### Methodology

The Global 1800 Index is a combination of the 600 largest stocks measured by free-float market cap of the following regions: Europe, the Americas, Asia/Pacific. The STOXX North America 600 comprises the 600 largest stocks from the STOXX North America TMI. The STOXX Asia/Pacific 600 comprises the 600 largest stocks from the STOXX Asia/Pacific TMI. The EURO STOXX and STOXX Nordic indices are derived from the STOXX Europe 600 Index. The detailed methodology including the calculation formula can be found in our rulebook: http://www.stoxx.com/indices/rulebooks.html

#### **Versions and symbols**

Index		ISIN	Symbol	Bloomberg	Reuters
Gross Return	DKK	CH0147787664	DKXDZ		
Gross Return	DKK	CH0147787664	DKXDZ		
Net Return	DKK	CH0037486930	DKXDY	DKXDY INDEX	.DKXDY
Net Return	DKK	CH0037486930	DKXDY	DKXDY INDEX	.DKXDY
Price	DKK	CH0037486948	DKXDX	DKXDX INDEX	.DKXDX
Price	DKK	CH0037486948	DKXDX	DKXDX INDEX	.DKXDX
Gross Return	EUR	CH0147795493	DKXGR		
Gross Return	EUR	CH0147795493	DKXGR		
Net Return	EUR	CH0006575010	DKXG	DKXG INDEX	.DKXG
Net Return	EUR	CH0006575010	DKXG	DKXG INDEX	.DKXG

Complete list available here: www.stoxx.com/data/vendor\_codes.html

#### **Quick facts**

Weighting	Free-float market cap
Cap factor	20% for Global, Europe, North America, Asia/Pacific and Eurozone;
No. of components	600 for the three regional indices; 1,800 for the combined index;
Review frequency	Quarterly (Mar., Jun., Sep., Dec.)

To learn more about the inception date, currency versions, calculation hours and historical values, please see our data vendor code sheet.

#### **CONTACT DETAILS**

STOXX customer support | P +41 43 430 7272 | customersupport@stoxx.com | https://qontigo.com/support/

STOXX, Deutsche Börse Group and their licensors, research partners or data providers do not make any warranties or representations, express or implied, with respect to the timeliness, sequence, accuracy, completeness, currentness, merchantability, quality or fitness for any particular purpose of its index data and exclude any liability in connection therewith. STOXX, Deutsche Börse Group and their licensors, research partners or data providers are not providing investment advice through the publication of indices or in connection therewith. In particular, the inclusion of a company in an index, its weighting, or the exclusion of a company from an index, does not in any way reflect an opinion of STOXX, Deutsche Börse Group or their licensors, research partners or data providers on the merits of that company. Financial instruments based on the STOXX® indices, DAX® indices or on any other indices supported by STOXX are in no way sponsored, endorsed, sold or promoted by STOXX, Deutsche Börse Group or their licensors, research partners or data providers.

#### BACKTESTED PERFORMANCE

This document contains index performance data based on backtesting, i.e. calculations of how the index might have performed prior to launch if it had existed using the same index methodology and based on historical constituents. Backtested performance information is purely hypothetical and is provided in this document solely for information purposes. Backtested performance does not represent actual performance and should not be

#### CUSTOMIZATION

The index can be used as a basis for the definition of STOXX® Customized Indices, which can be tailored to specific client or mandate needs. STOXX offers a wide range of customization, in terms of component selection, weighting schemes and personalized calculation methodologies.

<sup>3</sup> gr. div. yield is calculated as gr. return index return minus price index return

<sup>4</sup> STOXX data from Dec. 31, 2000 to May 31, 2023

(DKK, gross return), all data as of May 31, 2023

# BROAD INDICES STOXX® NORDIC INDEX

### Top 10 Components<sup>5</sup>

Company	Supersector	Country	Weight (%)	
NOVO NORDISK B	Health Care	Denmark	20.50	
ATLAS COPCO A	Industrial Goods & Services	Sweden	2.93	
INVESTOR B	Financial Services	Sweden	2.89	
NORDEA BANK	Banks	Finland	2.78	
DSV	Industrial Goods & Services	Denmark	2.70	
VOLVO B	Industrial Goods & Services	Sweden	2.29	
VESTAS WIND SYSTEMS	Energy	Denmark	2.24	
EQUINOR	Energy	Norway	2.09	
GENMAB	Health Care	Denmark	2.01	
EVOLUTION	Travel & Leisure	Sweden	1.97	

<sup>5</sup> Based on the composition as of May 31, 2023