ISTOXX INDICES

EURO ISTOXX® ESG WEIGHTED ADDITIONAL **EXCLUSIONS 50 INDEX**

Index description

The EURO iSTOXX ESG Weighted Additional Exclusions 50 Index tracks the performance of the 50 largest securities from the EURO STOXX Index that are not involved in tobacco production and distribution, fossil fuels and military contracting. Industry neutrality filters are applied in the selection process to ensure diversification.

STOXX will exclude companies that are not compliant based on the Sustainalytics Global Standards Screening assessment, have Severe Controversy Rating (Category 5) or are involved in Controversial Weapons. Moreover, companies involved in Tobacco Production and Distribution, Conventional and Unconventional Oil & Gas, Thermal Coal and Military Contracting Weapons are also not eligible for selection.

Key facts

»The index selects 50 large and liquid securities from the EURO STOXX Index

»Companies that are non-compliant with the Global Standards Screening (GSS) or display a Severe Controversy Rating are excluded

»Companies involved in Controversial Weapons activities are also not eligible

»Product involvement filters are applied for Fossil Fuels, Tobacco Production and Distribution and Military Contracting Weapons

»Securities' weights depend on their ESG scores

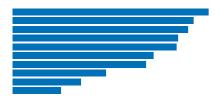
»Screening and ESG scores provided by Sustainalytics, the award winning ESG data provider

»Industry neutrality filters are applied in the selection process to ensure diversification

Descriptive statistics

Index	Market cap (EUR bn.)		Components (EUR bn.)			Component weight (%)		Turnover (%)	
	Full	Free-float	Mean	Median	Largest	Smallest	Largest	Smallest	Last 12 months
EURO iSTOXX ESG Weighted Additional Exclusions 50 Index	N/A	1.0	0.0	0.0	0.0	0.0	4.1	0.5	44.3
EURO STOXX 50 Index	3,950.1	3,013.5	60.3	44.9	270.7	12.1	9.0	0.4	3.9

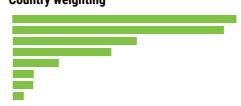
Supersector weighting (top 10)



13.3% Technology 12.3% Banks

- 11.9% Health Care
- 11.2% Industrial Goods & Services 11.1% Telecommunications
- 9.5% Insurance
- 9.0% Consumer Products & Services 6.3% Food, Beverage & Tobacco 4.6% Automobiles & Parts
- 3.3% Chemicals

Country weighting



Risk and return figures¹

Index returns				R	eturn (%)			An	nualized re	:urn (%)
	Last month	YTD	1Y	3Y	5Y	Last month	YTD	1Y	зү	5Y
EURO iSTOXX ESG Weighted Additional Exclusions 50 Index	-2.7	12.0	6.3	36.6	31.7	N/A	N/A	6.3	11.0	5.7
EURO STOXX 50 Index	-2.2	13.5	14.2	48.9	39.4	N/A	N/A	14.3	14.3	6.9
Index volatility and risk	Annualized volatility (%) Annualized Sharpe						pe ratio²			
EURO ISTOXX ESG Weighted Additional Exclusions 50 Index	11.9	15.1	17.3	18.3	19.6	N/A	N/A	0.2	0.5	0.3
EURO STOXX 50 Index	13.6	16.1	18.5	20.0	21.1	N/A	N/A	0.6	0.6	0.3
Index to benchmark		Correlation T					Tracking	error (%)		
EURO iSTOXX ESG Weighted Additional Exclusions 50 Index	1.0	1.0	1.0	1.0	1.0	3.7	3.8	4.2	4.3	4.2
Index to benchmark					Beta			Annuali	zed informa	tion ratio
EURO iSTOXX ESG Weighted Additional Exclusions 50 Index	0.8	0.9	0.9	0.9	0.9	-1.6	-0.9	-1.8	-0.8	-0.4

¹ For information on data calculation, please refer to STOXX calculation reference guide

(EUR, net return), all data as of May 31, 2023

29.6% France

13.0% Spain 6.1% Finland

2.8% Italy 2.7% Ireland 1.4% Belgium

28.0% Germany

16.4% Netherlands



² Based on EURIBOR1M

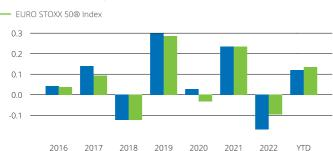
EURO ISTOXX® ESG WEIGHTED ADDITIONAL EXCLUSIONS 50

Fundamentals (for last 12 months)

Index		Price/earnings incl. negative		Price/earnings excl. negative		Dividend yield (%) ³	Price/ sales	Price/ cash flow	
	Trailing	Projected	Trailing	Projected	Trailing	Trailing	Trailing	Trailing	
EURO iSTOXX ESG Weighted Additional Exclusions 50 Index	14.7	12.2	12.7	11.8	1.6	2.3	1.1	0.2	
EURO STOXX 50 Index	13.9	11.6	13.0	11.5	1.8	2.9	1.1	16.5	

Performance and annual returns4





EURO iSTOXX® ESG Weighted Additional Exclusions 50 Index

EURO STOXX 50® Index

Methodology

STOXX will exclude companies that are not compliant based on the Sustainalytics Global Standards Screening assessment, have Severe Controversy Rating (Category 5) or are involved in Controversial Weapons. Companies that generate revenues from Tobacco Production and Distribution, Conventional and Unconventional Oil & Gas, Thermal Coal, Military Contracting Weapons or with below 50 ESG scores are not eligible for selection.

Constituents of the EURO STOXX index that meet the aforementioned criteria are ranked in descending order of their free float market capitalization. The index selects the largest 50 securities from this list, subject to ICB Industry constraints. These securities are then ranked in ascending order of their ESG scores and issued linearly increasing weights. Securities with higher ESG scores will have larger weights than those with lower ESG scores.

The detailed methodology including the calculation formula can be found in our rulebooks: www.stoxx.com/rulebooks

Versions and symbols

Index		ISIN	Symbol	Bloomberg	Reuters
Gross Return	EUR	CH0588489606	IXESGA5G		.IXESGA5G
Net Return	EUR	CH0588489648	IXESGA5R		.IXESGA5R
Price	EUR	CH0588489630	IXESGA5	IXESGA5 INDEX	.IXESGA5
Gross Return	USD	CH0588489580	IXESGA5U		.IXESGA5U
Net Return	USD	CH0588489572	IXESGA5V		.IXESGA5V
Price	USD	CH0588489598	IXESGA5L		.IXESGA5L

Complete list available here: www.stoxx.com/data/vendor_codes.htm

Quick facts

Weighting	Weight based on ESG performance rank
Cap factor	0.035
No. of components	50
Review frequency	Quarterly
Calculation/distribution	realtime 15 sec
Calculation hours	09:00:00 18:00:00
Base value/base date	100 as of Mar. 19, 2012
History	Available since 19 March 2012
Inception date	Jan. 15, 2021
Inception date	

To learn more about the inception date, the currency, the calculation hours and historical values, please see our data vendor code sheet.

CONTACT DETAILS

STOXX customer support | P +41 43 430 7272 | customersupport@stoxx.com | https://qontigo.com/support/

DISCLAIMER

STOXX, Deutsche Boerse Group (DBAG) and their licensors, research partners or data providers do not make any warranties or representations, express or implied, with respect to the timeliness, sequence, accuracy, completeness, currentness, merchantability, quality or fitness for any particular purpose of its index data and exclude any liability in connection therewith. STOXX, DBAG and their licensors, research partners or data providers are not providing investment advice through the publication of indices or in connection therewith. In particular, the inclusion of a company in an index, its weighting, or the exclusion of a company from an index, does not in any way reflect an opinion of STOXX, DBAG or their licensors, research partners or data providers on the merits of that company. Financial instruments based on the STOXX® indices, DAX® indices or on any other indices supported by STOXX are in no way sponsored, endorsed, sold or promoted by STOXX, DBAG or their licensors, research partners or data providers.

BACKTESTED PERFORMANCE

This document contains index performance data based on backtesting, i.e. calculations of how the index might have performed prior to launch if it had existed using the same index methodology and based on historical constituents. Backtested performance information is purely hypothetical and is provided in this document solely for information purposes. Backtested performance does not represent actual performance and should not be interpreted as an indication of actual performance.

CUSTOMIZATION

The index can be used as a basis for the definition of STOXX® Customized Indices, which can be tailored to specific client or mandate needs. STOXX offers customization in almost unlimited forms for example in terms of component selection, weighting schemes and personalized calculation methodologies.

³ Net dividend yield is calculated as net return index return minus price index return

 $\underline{^{4}\,\text{STOXX}}\,\text{data}\,\text{from Mar.}\,19,2012\,\text{to May}\,31,2023$

(EUR, net return), all data as of May 31, 2023

ISTOXX INDICES

EURO ISTOXX® ESG WEIGHTED ADDITIONAL EXCLUSIONS 50 INDEX

Top 10 Components⁵

Company	Supersector	Country	Weight (%)	
ASML HLDG	Technology	Netherlands	4.08	
PHILIPS	Health Care	Netherlands	3.74	
MUENCHENER RUECK	Insurance	Germany	3.67	
TELEFONICA	Telecommunications	Spain	3.53	
LEGRAND	Industrial Goods & Services	France	3.33	
SYMRISE	Chemicals	Germany	3.27	
ALLIANZ	Insurance	Germany	3.08	
L'OREAL	Consumer Products & Services	France	2.97	
HERMES INTERNATIONAL	Consumer Products & Services	France	2.80	
AXA	Insurance	France	2.79	

⁵ Based on the composition as of May 31, 2023