EURO STOXX® TOTAL MARKET MID ESG-X INDEX

Index description

The STOXX Benchmark ESG-X Indices are based on a selection of STOXX Benchmark Indices and apply standardized ESG exclusion screens. The screens are based on the responsible policies of leading asset owners and aim to reduce reputational and idiosyncratic risks.

STOXX excludes companies that Sustainalytics considers to be noncompliant based on Sustainalytics Global Standards Screening assessment, that are involved in Controversy Rating, Unconventional Oil & Gas, Small Arms, Military Weapons, ESG Risk Ratings, Controversial Weapons, are tobacco producers, or that either derive revenues from thermal coal extraction or exploration, or have power generation capacity that utilizes thermal coal.

STOXX Benchmark ESG-X Indices are suitable as underlying indices for mandates, passive funds, ETFs, structured products and listed derivatives, with the ambition to increase liquidity and lower the cost of trading.

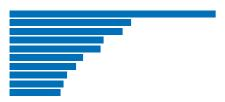
Key facts

- »ESG screened versions of STOXX Benchmark Indices.
- »Screens are based on responsible policies and aim to reduce reputational and idiosyncratic risks.
- »Screening provided by award-winning ESG data provider Sustainalytics.
- »Transparent free-float market cap weighting scheme.
- »Low tracking error with similar risk-return profile compared to their underlying indices.
- »Suitable as underlying for mandates, passive funds, ETFs, structured products.

Descriptive statistics

Index	Market cap (USD bn.)		Components (USD bn.)			Component weight (%)		Turnover (%)	
	Full	Free-float	Mean	Median	Largest	Smallest	Largest	Smallest	Last 12 months
EURO STOXX Total Market Mid ESG-X Index	1,394.6	894.2	5.1	4.2	19.1	0.4	2.1	0.0	22.2
EURO STOXX Total Market Mid Index	1,460.6	932.3	5.1	4.3	19.1	0.4	2.0	0.0	19.4

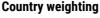
Supersector weighting (top 10)

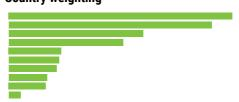


16.0% Industrial Goods & Services 9.4% Health Care 8.8% Chemicals 7.3% Banks 7.0% Construction & Materials 5.7% Technology 5.1% Insurance 4.4% Automobiles & Parts 4.2% Einancial Services

4.2% Financial Services

4.0% Real Estate





24.4% France 22.2% Germany 14.7% Netherlands 12.5% Italy

5.7% Belgium 5.5% Spain 5.2% Finland

4.2% Ireland 4.0% Austria 1.3% Portugal

Risk and return figures¹

Index returns				R	eturn (%)			Anr	ualized ret	turn (%)
	Last month	YTD	1Y	3Y	5Y	Last month	YTD	1Y	3Y	5Y
EURO STOXX Total Market Mid ESG-X Index	-6.4	5.2	-1.9	23.2	6.2	N/A	N/A	-2.0	7.3	1.2
EURO STOXX Total Market Mid Index	-6.6	5.1	-2.2	23.1	6.1	N/A	N/A	-2.2	7.2	1.2
Index volatility and risk	Annualized volatility (%) Annualized Sharpe						pe ratio²			
EURO STOXX Total Market Mid ESG-X Index	14.8	20.8	25.2	21.8	22.1	N/A	N/A	-0.2	0.3	0.1
EURO STOXX Total Market Mid Index	14.8	20.7	25.1	21.8	22.1	N/A	N/A	-0.2	0.3	0.1
Index to benchmark		Correlation Tracking e					error (%)			
EURO STOXX Total Market Mid ESG-X Index	1.0	1.0	1.0	1.0	1.0	0.6	0.5	0.4	0.3	0.4
Index to benchmark	Beta Annualized informatio					tion ratio				
EURO STOXX Total Market Mid ESG-X Index	1.0	1.0	1.0	1.0	1.0	4.3	0.3	0.8	0.1	0.1

¹ For information on data calculation, please refer to STOXX calculation reference guide

(USD, net return), all data as of May 31, 2023



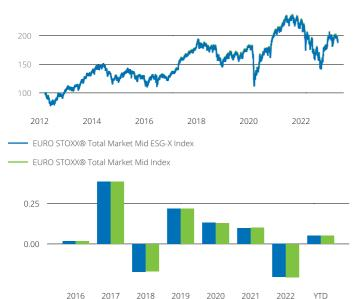
² Based on EURIBOR1M

EURO STOXX® TOTAL MARKET MID ESG-X INDEX

Fundamentals (for last 12 months)

Index		Price/earnings incl. negative		Price/earnings excl. negative		Dividend yield (%) ³	Price/ sales	Price/ cash flow	
	Trailing	Projected	Trailing	Projected	Trailing	Trailing	Trailing	Trailing	
EURO STOXX Total Market Mid ESG-X Index	20.7	12.1	12.7	11.4	1.2	2.3	0.7	3.0	
EURO STOXX Total Market Mid Index	20.5	12.1	12.8	11.5	1.2	2.3	0.8	3.2	

Performance and annual returns4



Methodology

The STOXX Benchmark ESG-X Indices are based on a selection of STOXX Benchmark Indices and apply standardized ESG exclusion screens.

STOXX excludes companies that Sustainalytics considers to be non-compliant based on Sustainalytics Global Standards Screening assessment, that are involved in Controversy Rating, Unconventional Oil & Gas, Small Arms, Military Weapons, ESG Risk Ratings, Controversial Weapons (antipersonnel mines, biological and chemical weapons, cluster weapons, depleted uranium, nuclear weapons and white phosphorus weapons), are tobacco producers, or that either derive revenues from thermal coal extraction or exploration, or have power generation capacity that utilizes thermal coal.

The indices are reviewed quarterly and components are weighted by free-float market cap, with a maximum capped weight of 10% for the EURO STOXX 50 ESG-X Index, and 20% for the remaining Benchmark ESG-X Indices.

Deleted companies are not replaced.

Versions and symbols

Index		ISIN	Symbol	Bloomberg	Reuters
Gross Return	EUR	CH0476173130	MBCWESGX		.MBCWESGX
Net Return	EUR	CH0476172785	MBCRESGX		.MBCRESGX
Price	EUR	CH0476173189	MBCPESGX		.MBCPESGX
Gross Return	USD	CH0476173346	MBCZESGX		.MBCZESGX
Net Return	USD	CH0476173510	MBCVESGX		.MBCVESGX
Price	USD	CH0476173601	MBCLESGX		.MBCLESGX

Complete list available here: www.stoxx.com/data/vendor_codes.html

EURO STOXX® Total Market Mid ESG-X Index

EURO STOXX® Total Market Mid Index

Quick facts

Weighting	Free-float market cap weighted
Cap factor	0.2
No. of components	Variable
Review frequency	Quarterly
Calculation/distribution	Dayend
Calculation hours	18:00:00 18:00:00
Base value/base date	100 as of Mar. 19, 2012
History	Available from Mar. 19, 2012
Inception date	May. 29, 2019

To learn more about the inception date, the currency, the calculation hours and historical values, please see our data vendor code sheet.

CONTACT DETAILS

STOXX customer support | P+41 43 430 7272 | customersupport@stoxx.com | https://qontigo.com/support/

DISCLAIMER

STOXX, Deutsche Boerse Group (DBAG) and their licensors, research partners or data providers do not make any warranties or representations, express or implied, with respect to the timeliness, sequence, accuracy, completeness, currentness, merchantability, quality or fitness for any particular purpose of its index data and exclude any liability in connection therewith. STOXX, DBAG and their licensors, research partners or data providers are not providing investment advice through the publication of indices or in connection therewith. In particular, the inclusion of a company in an index, its weighting, or the exclusion of a company from an index, does not in any way reflect an opinion of STOXX, DBAG or their licensors, research partners or data providers.

On the provider of the partners or data providers.

On the provider of the partners or data providers.

On the provider of the partners or data providers.

BACKTESTED PERFORMANCE

This document contains index performance data based on backtesting, i.e. calculations of how the index might have performed prior to launch if it had existed using the same index methodology and based on historical constituents. Backtested performance information is purely hypothetical and is provided in this document solely for information purposes. Backtested performance does not represent actual performance and should not be interpreted as an indication of actual performance.

CUSTOMIZATION

The index can be used as a basis for the definition of STOXX® Customized Indices, which can be tailored to specific client or mandate needs. STOXX offers customization in almost unlimited forms for example in terms of component selection, weighting schemes and personalized calculation methodologies.

³ Net dividend yield is calculated as net return index return minus price index return

⁴ STOXX data from Mar. 19, 2012 to May 31, 2023

(USD, net return), all data as of May 31, 2023

ENVIRONMENTAL SOCIAL

EURO STOXX® TOTAL MARKET MID ESG-X INDEX

Top 10 Components⁵

Company	Supersector	Country	Weight (%)	
ASM INTERNATIONAL	Technology	Netherlands		
PUBLICIS GRP	Media	France	1.96	
PHILIPS	Health Care	Netherlands	1.95	
EDENRED	Industrial Goods & Services	France	1.79	
MONCLER	Consumer Products & Services	Italy	1.58	
AKZO NOBEL	Chemicals	Netherlands	1.46	
BRENNTAG	Chemicals	Germany	1.35	
SIEMENS ENERGY	Energy	Germany	1.33	
TERNA	Utilities	Italy	1.32	
KPN	Telecommunications	Netherlands	1.26	

⁵ Based on the composition as of May 31, 2023