STOXX INDICES STOXX® EUROPE 600 INDUSTRY ENERGY 30-15 INDEX

Index description

The STOXX Europe 600 Energy 30-15 Index is a market cap weighted index designed to represent the performance of securities from the STOXX Europe 600 Index that belong to the Energy Industry. All securities in the index are classified in the Energy Industry as per the Industry Classification Benchmark (ICB). Companies are subject to quarterly 30-15 capping, whereas the largest company is capped at 30% and the remaining companies are capped at 15%.

Key facts

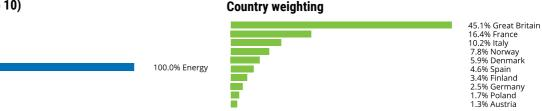
»Categorization according to their primary source of revenue guarantees an accurate classification of companies in their respective business environments.

»Component capping ensures that no component can dominate the index.

Descriptive statistics

Index	Market cap (EUR bn.)			Components (EUR bn.)			Component weight (%)		Turnover (%)
	Full	Free-float	Mean	Median	Largest	Smallest	Largest	Smallest	Last 12 months
STOXX Europe 600 Industry Energy 30-15 Index	578.9	452.9	20.6	7.0	137.0	1.6	30.3	0.4	10.3
STOXX Europe 600 Index	12,333.3	9,683.0	16.1	5.6	304.5	0.4	3.1	0.0	3.4

Supersector weighting (top 10)



Risk and return figures¹

Index returns				Re	eturn (%)			An	nualized re	turn (%)
	Last month	YTD	1Y	3Y	5Y	Last month	YTD	1Y	ЗY	5Y
STOXX Europe 600 Industry Energy 30-15 Index	-7.4	-6.4	-7.9	52.1	-6.5	N/A	N/A	-8.0	15.1	-1.4
STOXX Europe 600 Index	-3.2	6.3	1.9	28.9	17.9	N/A	N/A	1.9	8.9	3.4
Index volatility and risk	Annualized volatility (%) Annualized Sharpe ratio						pe ratio²			
STOXX Europe 600 Industry Energy 30-15 Index	24.5	23.9	26.4	27.0	28.9	N/A	N/A	-0.4	0.5	-0.0
STOXX Europe 600 Index	11.4	12.8	15.5	16.3	18.0	N/A	N/A	-0.0	0.5	0.2
Index to benchmark	Correlation Tracking error					error (%)				
STOXX Europe 600 Industry Energy 30-15 Index	0.6	0.6	0.5	0.6	0.7	18.6	19.6	22.2	21.3	20.2
Index to benchmark	Beta Annualized information r						ation ratio			
STOXX Europe 600 Industry Energy 30-15 Index	1.4	1.1	0.9	1.0	1.2	-2.7	-1.6	-0.5	0.3	-0.2

¹ For information on data calculation, please refer to STOXX <u>calculation reference guide</u>

² Based on EURIBOR1M



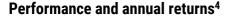
(EUR, price), all data as of May 31, 2023

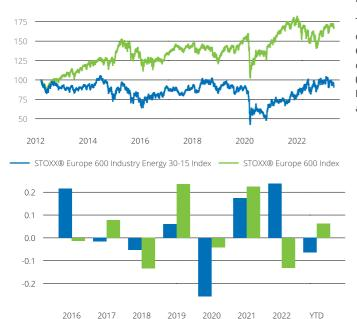
STOXX Ltd. is part of Qontigo

STOXX INDICES STOXX® EUROPE 600 INDUSTRY ENERGY 30-15 INDEX

Fundamentals (for last 12 months)

Index		Price/earnings incl. negative		Price/earnings excl. negative	Price/ book	Dividend yield (%) ³	Price/ sales	Price/ cash flow
	Trailing	Projected	Trailing	Projected	Trailing	Trailing	Trailing	Trailing
STOXX Europe 600 Industry Energy 30-15 Index	5.8	6.7	5.1	6.4	1.2	3.3	0.5	6.7
STOXX Europe 600 Index	15.2	12.7	13.4	12.5	1.8	2.7	1.2	1.7





Methodology

The STOXX Europe 600 Energy 30-15 Index is a market cap weighted index designed to represent the performance of securities from the STOXX Europe 600 Index that belong to the Energy Industry. All securities in the index are classified in the Energy Industry as per the Industry Classification Benchmark (ICB). Companies are subject to quarterly 30-15 capping, whereas the largest company is capped at 30% and the remaining companies are capped at 15%.

Versions and symbols

Index		ISIN	Symbol	Bloomberg	Reuters
Gross Return	EUR	CH1169656829	S60060CG		.S60060CG
Net Return	EUR	CH1169656811	S60060CR		.S60060CR
Price	EUR	CH1169656837	S60060CP		.S60060CP
Gross Return	USD	CH1169656803	S60060CX		.S60060CX
Net Return	USD	CH1169656795	S60060CV		.S60060CV
Price	USD	CH1169656845	S60060CL		.S60060CL

STOXX® Europe 600 Industry Energy 30-15 Index STOXX® Europe 600 Index

Complete list available here: www.stoxx.com/data/vendor_codes.html

Quick facts

Weighting	Free-float market capitalization
Cap factor	The largest company is capped at 30% and the remaining
No. of components	Variable
Review frequency	Quarterly
Calculation/distribution	Realtime 15 sec
Calculation hours	09:00:00 18:00:00
Base value/base date	100 on March. 19, 2012
History	Available from March. 19, 2012
Inception date	August. 30, 2022
To learn more about the ince see our data vendor code she	ption date, the currency, the calculation hours and historical values, please et.

CONTACT DETAILS

STOXX customer support | P +41 43 430 7272 | customersupport@stoxx.com | https://qontigo.com/support/

DISCLAIMER

STOXX, Deutsche Boerse Group (DBAG) and their licensors, research partners or data providers do not make any warranties or representations, express or implied, with respect to the timeliness, sequence, accuracy, completeness, currentness, merchantability, quality or fitness for any particular purpose of its index data and exclude any liability in connection therewith. STOXX, DBAG and their licensors, research partners or data providers are not providing investment advice through the publication of indices or in connection therewith. In particular, the inclusion of a company in an index, its weighting, or the exclusion of a company from an index, does not in any way reflect an opinion of STOXX, DBAG or their licensors, research partners or data providers or the merits of that company. Financial instruments based on the STOXX® indices, DAX® indices or on any other indices supported by STOXX, DBAG or their licensors, research partners.

BACKTESTED PERFORMANCE

This document contains index performance data based on backtesting, i.e. calculations of how the index might have performed prior to launch if it had existed using the same index methodology and based on historical constituents. Backtested performance information is purely hypothetical and is provided in this document solely for information purposes. Backtested performance does not represent actual performance and should not be interpreted as an indication of actual performance.

CUSTOMIZATION

The index can be used as a basis for the definition of STOXX® Customized Indices, which can be tailored to specific client or mandate needs. STOXX offers customization in almost unlimited forms for example in terms of component selection, weighting schemes and personalized calculation methodologies.

³ Net dividend yield is calculated as net return index return minus price index return ⁴ STOXX data from Mar. 19, 2012 to May 31, 2023

STOXX INDICES STOXX® EUROPE 600 INDUSTRY ENERGY 30-15 INDEX

Top 10 Components⁵

Company	Supersector	Country	Weight (%)
SHELL	Energy	Great Britain	30.25
TOTALENERGIES	Energy	France	15.20
BP	Energy	Great Britain	14.06
ENI	Energy	Italy	6.81
VESTAS WIND SYSTEMS	Energy	Denmark	5.94
EQUINOR	Energy	Norway	5.53
REPSOL	Energy	Spain	3.72
NESTE	Energy	Finland	3.35
SIEMENS ENERGY	Energy	Germany	2.47
SNAM RETE GAS	Energy	Italy	2.22

 $^{\rm 5}$ Based on the composition as of May 31, 2023