STOXX INDICES

STOXX® GLOBAL COPPER AND METALS MINING INDEX

Index description

The STOXX Global Copper and Metals Mining Index is comprised of companies with significant exposure to the copper mining industry either through revenue percentage or market share.

Key facts

»Index provides targeted exposure to the copper mining industry

»Based on Factset Revere (RBICS) Focus and Revenue data sets

»Inclusion of size and liquidity filters to ensure replicability of the index

Descriptive statistics

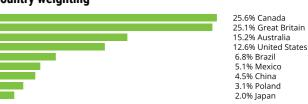
Index	Market cap (USD bn.)			Co	Components (USD bn.) Component w		ent weight (%)	t weight (%) Turnover (%)	
	Full	Free-float	Mean	Median	Largest	Smallest	Largest	Smallest	Last 12 months
STOXX Global Copper and Metals Mining Index	N/A	882.3	25.9	16.5	72.3	1.0	8.2	0.1	N/A
STOXX Global Copper Universe Index	1,120.1	908.6	6.1	0.1	139.1	0.0	15.3	0.0	N/A

2.0% Industrial Goods & Services

Supersector weighting (top 10)



Country weighting



Risk and return figures¹

Index returns				R	teturn (%)			An	nualized re	turn (%)
	Last month	YTD	1Y	3Y	5Y	Last month	YTD	1Y	3Y	5Y
STOXX Global Copper and Metals Mining Index	-11.2	-5.7	-11.3	105.0	69.1	N/A	N/A	-11.3	27.0	11.1
STOXX Global Copper Universe Index	-9.7	-10.9	N/A	N/A	N/A	N/A	N/A	N/A	N/A	N/A
Index volatility and risk	Annualized volatility (%) Annualized Sharpe						pe ratio ²			
STOXX Global Copper and Metals Mining Index	26.9	27.1	33.0	30.1	30.6	N/A	N/A	-0.4	0.8	0.3
STOXX Global Copper Universe Index	22.3	23.1	27.6	27.6	27.6	N/A	N/A	0.3	0.3	0.3
Index to benchmark		Correlation Tracking						error (%)		
STOXX Global Copper and Metals Mining Index	1.0	1.0	1.0	1.0	1.0	7.6	8.5	8.3	8.3	8.3
Index to benchmark					Beta			Annuali	zed informa	ation ratio
STOXX Global Copper and Metals Mining Index	1.2	1.1	1.1	1.1	1.1	-2.4	1.7	1.0	1.0	1.0

 $^{^{\}rm 1}$ For information on data calculation, please refer to STOXX <u>calculation reference guide</u>.

(USD, net return), all data as of May 31, 2023



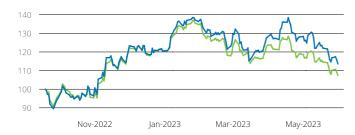
² Based on EURIBOR1M

STOXX® GLOBAL COPPER AND METALS MINING INDEX

Fundamentals (for last 12 months)

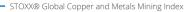
Index		Price/earnings incl. negative		rice/earnings excl. negative	Price/ book	Dividend yield (%) ³	Price/ sales	Price/ cash flow
	Trailing	Projected	Trailing	Projected	Trailing	Trailing	Trailing	Trailing
STOXX Global Copper and Metals Mining Index	9.7	13.9	9.1	13.1	1.7	4.1	1.0	-27.4
STOXX Global Copper Universe Index	5.3	10.6	5.0	10.5	1.6	N/A	0.9	8.0

Performance and annual returns4

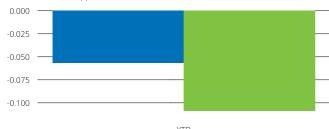


Methodology

The STOXX Global Copper and Metals Mining Index is comprised of companies with significant exposure to the copper mining industry either through revenue percentage or market share.







STOXX® Global Copper and Metals Mining Index

STOXX® Global Copper Universe Index

Versions and symbols

Index		ISIN	Symbol	Bloomberg	Reuters
Gross Return	EUR	CH1213354736	STXCOPRG		.STXCOPRG
Net Return	EUR	CH1213354744	STXCOPRR		.STXCOPRR
Price	EUR	CH1213354728	STXCOPRP		.STXCOPRP
Gross Return	USD	CH1213354769	STXCOPRZ	STXCOPRZ INDEX	.STXCOPRZ
Net Return	USD	CH1213354777	STXCOPRV	STXCOPRV INDEX	.STXCOPRV
Price	USD	CH1213354751	STXCOPRL	STXCOPRL INDEX	.STXCOPRL

Complete list available here: www.stoxx.com/data/vendor_codes.html

Quick facts

Price weighted
N/A
Variable
Annually
Realtime 15 sec
00:00:00 22:15:00
1000 as of September. 18, 2017
Available from Sep. 18, 2017
February. 14, 2023

To learn more about the inception date, the currency, the calculation hours and historical values, please

CONTACT DETAILS

STOXX customer support | P +41 43 430 7272 | customersupport@stoxx.com | https://qontigo.com/support/

STOXX, Deutsche Boerse Group (DBAG) and their licensors, research partners or data providers do not make any warranties or representations, express or implied, with respect to the timeliness, sequence, accuracy, completeness, currentness, merchantability, quality or fitness for any particular purpose of its index data and exclude any liability in connection therewith. STOXX, DBAG and their licensors, research partners or data providers are not providing investment advice through the publication of indices or in connection therewith. In particular, the inclusion of a company in an index, its weighting, or the exclusion of a company from an index, does not in any way reflect an opinion of STOXX, DBAG or their licensors, research partners or data providers on the merits of that company. Financial instruments based on the STOXX® indices, DAX® indices or on any other indices supported by STOXX are in no way sponsored, endorsed, sold or promoted by STOXX, DBAG or their licensors, research partners or data providers.

BACKTESTED PERFORMANCE

This document contains index performance data based on backtesting, i.e. calculations of how the index might have performed prior to launch if it had existed using the same index methodology and based on historical constituents. Backtested performance information is purely hypothetical and is provided in this document solely for information purposes. Backtested performance does not represent actual performance and should not be interpreted as an indication of actual performance.

CUSTOMIZATION

The index can be used as a basis for the definition of STOXX® Customized Indices, which can be tailored to specific client or mandate needs. STOXX offers customization in almost unlimited forms for example in terms of component selection, weighting schemes and personalized calculation methodologies

 3 gr. div. yield is calculated as gr. return index return minus price index return

⁴ STOXX data from Sep. 19, 2022 to May 31, 2023

STOXX® GLOBAL COPPER AND METALS MINING INDEX

Top 10 Components⁵

Company	Supersector	Country	Weight (%)	
GLENCORE PLC	Basic Resources	Great Britain	8.20	
BHP GROUP LTD.	Basic Resources	Australia	8.00	
Freeport-McMoRan	Basic Resources	United States	7.95	
RIO TINTO	Basic Resources	Great Britain	7.93	
Vale SA	Basic Resources	Brazil	6.84	
Newcrest Mining Ltd.	Basic Resources	Australia	5.51	
First Quantum Minerals Ltd.	Basic Resources	Canada	5.34	
Teck Resources Ltd. Cl B	Basic Resources	Canada	5.23	
Grupo Mexico SAB de CV	Basic Resources	Mexico	5.05	
Southern Copper Corp.	Basic Resources	United States	4.64	

⁵ Based on the composition as of May 31, 2023