STOXX® ASIA AC EX JAPAN LARGE CAP INDEX

Index description

The STOXX Asia AC ex Japan Large Cap Index is a broad market cap weighted index designed to represent the performance of the Large Cap companies from Asia excluding Japan covering approximately 70% of investable market capitalization. STOXX Asia AC ex Japan Large Cap Index is suitable for global investment products which include funds, exchange traded funds, and derivatives and can also be used for further building block approach strategies when appropriate. It follows a robust and modular framework which enables investors to utilize this index for a variety of investment objectives whilst using a consistent approach. It is derived from the STOXX World Equity Index series and its countries follow the STOXX World Country Classification Framework.

Key facts

»Broad, yet liquid coverage of Large cap companies that supports clients' global investment decisions whilst avoiding home biases.

»A consistent and transparent methodology which fully embraces global standards of governance.

»Can serve as a basis for numerous derived strategies.

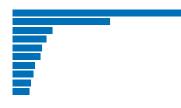
»Constructed using STOXX World Methodology.

»Its countries follow the STOXX World Country classification framework.

Descriptive statistics

Index	Market cap (USD bn.)			Components (USD bn.)		(USD bn.)	Component weight (%)		Turnover (%)
	Full	Free-float	Mean	Median	Largest	Smallest	Largest	Smallest	Last 12 months
STOXX Asia AC ex Japan Large Cap Index	8,623.3	5,133.3	6.6	1.6	440.8	0.0	8.6	0.0	7.4
STOXX World AC Large Cap Index	61,218.7	51,973.7	31.7	7.8	2,655.1	0.0	5.1	0.0	3.3

Supersector weighting (top 10)



33.3% Technology 15.6% Banks

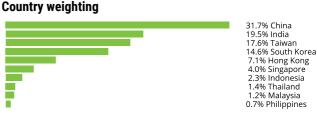
6.4% Insurance 5.4% Industrial Goods & Services 4.6% Retail

4.5% Energy
3.6% Automobiles & Parts
3.3% Food, Beverage & Tobacco

2.9% Health Care

2.6% Real Estate





7.1% Hong Kong 4.0% Singapore 2.3% Indonesia 1.4% Thailand

Risk and return figures¹

Index returns		Return (%) Annualized re						turn (%)		
	Last month	YTD	1Y	3Y	5Y	Last month	YTD	1Y	3Y	5Y
STOXX Asia AC ex Japan Large Cap Index	-1.3	0.6	-7.4	9.8	1.2	N/A	N/A	-7.4	3.2	0.2
STOXX World AC Large Cap Index	-0.5	9.1	2.6	35.6	45.7	N/A	N/A	2.6	10.7	7.8
Index volatility and risk		Annualized volatility (%) Annualized Shar						pe ratio ²		
STOXX Asia AC ex Japan Large Cap Index	10.4	14.7	19.2	18.9	18.8	N/A	N/A	-0.4	0.2	0.0
STOXX World AC Large Cap Index	10.1	11.4	16.6	15.3	17.4	N/A	N/A	0.0	0.6	0.4
Index to benchmark		Correlation						Tracking	error (%)	
STOXX Asia AC ex Japan Large Cap Index	0.5	0.3	0.3	0.5	0.5	10.5	15.2	20.7	18.0	17.5
Index to benchmark					Beta			Annuali	zed informa	ation ratio
STOXX Asia AC ex Japan Large Cap Index	0.5	0.4	0.4	0.6	0.6	-1.0	-1.3	-0.6	-0.4	-0.5

¹ For information on data calculation, please refer to STOXX calculation reference guide

(USD, gross return), all data as of May 31, 2023



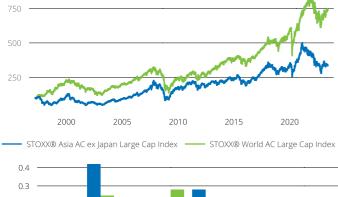
² Based on EURIBOR1M

STOXX® ASIA AC EX JAPAN LARGE CAP INDEX

Fundamentals (for last 12 months)

Index		Price/earnings incl. negative		Price/earnings excl. negative		Dividend yield (%) ³	Price/ sales	Price/ cash flow	
	Trailing	Projected	Trailing	Projected	Trailing	Trailing	Trailing	Trailing	
STOXX Asia AC ex Japan Large Cap Index	13.8	13.2	12.5	12.6	1.5	2.1	0.8	1.2	
STOXX World AC Large Cap Index	19.3	16.9	18.1	16.6	0.1	2.3	1.7	6.4	

Performance and annual returns4





Methodology

The STOXX Asia AC ex Japan Large Cap Index is a broad market cap weighted index designed to represent the performance of the Large Cap companies from Asia excluding Japan covering approximately 70% of investable market capitalization. STOXX Asia AC ex Japan Large Cap Index is suitable for global investment products which include funds, exchange traded funds, and derivatives and can also be used for further building block approach strategies when appropriate. It follows a robust and modular framework which enables investors to utilize this index for a variety of investment objectives whilst using a consistent approach. It is derived from the STOXX World Equity Index series and its countries follow the STOXX World Country Classification Framework.

Versions and symbols

Index		ISIN	Symbol	Bloomberg	Reuters
Gross Return	EUR	CH1213340172	SWAAJLGR		.SWAAJLGR
Net Return	EUR	CH1213340164	SWAAJLR		.SWAAJLR
Price	EUR	CH1213340180	SWAAJLP		.SWAAJLP
Gross Return	USD	CH1213340149	SWAAJLGV		.SWAAJLGV
Net Return	USD	CH1213340131	SWAAJLV		.SWAAJLV
Price	USD	CH1213340156	SWAAJLL		.SWAAJLL

Quick facts

Free-float market capitalization
N/A
Variable
Semi Annual
Realtime 15 sec
00:00:00 22:15:00
1000 as of March. 21, 1997
Available from Mar. 21, 1997
November. 16, 2022

To learn more about the inception date, the currency, the calculation hours and historical values, please

CONTACT DETAILS

STOXX customer support | P +41 43 430 7272 | customersupport@stoxx.com | https://gontigo.com/support/

STOXX, Deutsche Boerse Group (DBAG) and their licensors, research partners or data providers do not make any warranties or representations, express or implied, with respect to the timeliness, sequence, accuracy, completeness, currentness, merchantability, quality or fitness for any particular purpose of its index data and exclude any liability in connection therewith. STOXX, DBAG and their licensors, research partners or data providers are not providing investment advice through the publication of indices or in connection therewith. In particular, the inclusion of a company in an index, its weighting, or the exclusion of a company from an index, does not in any way reflect an opinion of STOXX, DBAG or their licensors, research partners or data providers on the merits of that company. Financial instruments based on the STOXX® indices, DAX® indices or on any other indices supported by STOXX are in no way sponsored, endorsed, sold or promoted by STOXX, DBAG or their licensors, research partners or data providers.

BACKTESTED PERFORMANCE

This document contains index performance data based on backtesting, i.e. calculations of how the index might have performed prior to launch if it had existed using the same index methodology and based on historical constituents. Backtested performance information is purely hypothetical and is provided in this document solely for information purposes. Backtested performance does not represent actual performance and should not be interpreted as an indication of actual performance.

CUSTOMIZATION

The index can be used as a basis for the definition of STOXX® Customized Indices, which can be tailored to specific client or mandate needs. STOXX offers customization in almost unlimited forms for example in terms of component selection, weighting schemes and personalized calculation methodologies.

³ gr. div. yield is calculated as gr. return index return minus price index return

⁴ STOXX data from Mar. 21, 1997 to May 31, 2023

(USD, gross return), all data as of May 31, 2023

STOXX® ASIA AC EX JAPAN LARGE CAP INDEX

Top 10 Components⁵

Company	Supersector	Country	Weight (%)	
TSMC	Technology	Taiwan	8.59	
Samsung Electronics Co Ltd	Technology	South Korea	5.40	
TENCENT HOLDINGS	Technology	China	4.77	
ALIBABA GROUP HOLDING	Retail	China	3.12	
AIA GROUP	Insurance	Hong Kong	2.19	
Reliance Industries Ltd	Energy	India	2.01	
HDFC Bank Ltd	Banks	India	1.57	
MEITUAN	Technology	China	1.23	
CHINA CONSTRUCTION BANK CORP H	Banks	China	1.22	
Infosys Ltd	Technology	India	1.22	

⁵ Based on the composition as of May 31, 2023