STOXX INDICES

STOXX® DEVELOPED WORLD BASIC MATERIALS INDEX

Index description

The STOXX Developed World Basic Materials Index is a market cap weighted index designed to represent the performance of the Large and Mid Cap companies from Developed Markets in the ICB Basic Materials Industry. STOXX Developed World Basic Materials Index is suitable for global investment products which include funds, exchange traded funds, and derivatives and can also be used for further building block approach strategies when appropriate. It follows a robust and modular framework which enables investors to utilize this index for a variety of investment objectives whilst using a consistent approach. It is derived from the STOXX World Equity Index series and its countries follow the STOXX World Country Classification Framework.


Key facts

- »Broad, yet liquid coverage of Large and Mid cap companies that supports clients' global investment decisions whilst avoiding home biases.
- »A consistent and transparent methodology which fully embraces global standards of governance.
- »Can serve as a basis for numerous derived strategies.
- »Constructed using STOXX World Methodology.
- »Its countries follow the STOXX World Country classification framework.

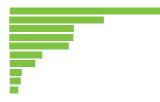
Descriptive statistics

Index	Marke	Market cap (USD bn.)		Components (USD bn.)			Component weight (%)		Turnover (%)	
	Full	Free-float	Mean	Median	Largest	Smallest	Largest	Smallest	Last 12 months	
STOXX Developed World Basic Materials Index	1,942.8	1,740.9	16.4	7.7	174.2	0.2	10.0	0.0	19.5	
STOXX Developed World Index	60,287.0	54,287.6	31.4	10.9	2,655.1	0.1	4.9	0.0	2.9	





Country weighting



36.2% United States 15.5% Australia

10.6% Japan 10.5% Canada 9.7% Great Britai

9.7% Great Britain 5.3% France 4.2% Germany 2.0% Sweden 1.8% Switzerland 1.4% Finland

Risk and return figures¹

Index returns				F	Return (%)			An	nualized re	turn (%)
	Last month	YTD	1Y	3Y	5Y	Last month	YTD	1Y	зү	5Y
STOXX Developed World Basic Materials Index	-7.4	-2.4	-10.1	38.6	32.8	N/A	N/A	-10.0	11.5	5.8
STOXX Developed World Index	-0.9	8.8	2.6	37.1	47.5	N/A	N/A	2.6	11.1	8.1
Index volatility and risk	Annualized volatility (%) Annualized Sharpe ra						pe ratio ²			
STOXX Developed World Basic Materials Index	13.6	15.6	21.3	18.9	20.0	N/A	N/A	-0.6	0.5	0.3
STOXX Developed World Index	10.7	12.4	18.0	16.1	18.2	N/A	N/A	0.0	0.6	0.4
Index to benchmark		Correlation Tracking					error (%)			
STOXX Developed World Basic Materials Index	0.8	0.7	0.8	0.7	0.8	8.6	10.8	13.6	12.9	12.1
Index to benchmark		Beta Annualized information						ation ratio		
STOXX Developed World Basic Materials Index	1.0	0.9	0.9	0.9	0.9	-8.9	-2.4	-1.0	0.0	-0.2

¹ For information on data calculation, please refer to STOXX <u>calculation reference guide</u>

(USD, gross return), all data as of May 31, 2023



² Based on EURIBOR1M

STOXX® DEVELOPED WORLD BASIC MATERIALS INDEX

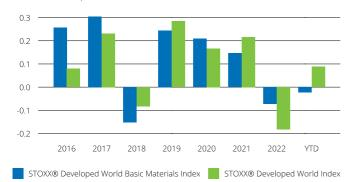
Fundamentals (for last 12 months)

Index		rice/earnings incl. negative		rice/earnings excl. negative	Price/ book	Dividend yield (%) ³	Price/ sales	Price/ cash flow
	Trailing	Projected	Trailing	Projected	Trailing	Trailing	Trailing	Trailing
STOXX Developed World Basic Materials Index	12.3	13.5	11.1	13.5	2.0	3.4	1.1	9.9
STOXX Developed World Index	22.9	17.5	18.9	17.1	0.1	2.2	1.8	6.1

Performance and annual returns4







Versions and symbols

Index		ISIN	Symbol	Bloomberg	Reuters
Gross Return	EUR	CH1213350619	SWD55GR		.SWD55GR
Net Return	EUR	CH1213350601	SWD55R		.SWD55R
Price	EUR	CH1213350627	SWD55P		.SWD55P
Gross Return	USD	CH1213350585	SWD55GV		.SWD55GV
Net Return	USD	CH1213350577	SWD55V		.SWD55V
Price	USD	CH1213350593	SWD55L		.SWD55L

Complete list available here: www.stoxx.com/data/vendor_codes.html

Methodology

The STOXX Developed World Basic Materials Index is a market cap weighted index designed to represent the performance of the Large and Mid Cap companies from Developed Markets in the ICB Basic Materials Industry. STOXX Developed World Basic Materials Index is suitable for global investment products which include funds, exchange traded funds, and derivatives and can also be used for further building block approach strategies when appropriate. It follows a robust and modular framework which enables investors to utilize this index for a variety of investment objectives whilst using a consistent approach. It is derived from the STOXX World Equity Index series and its countries follow the STOXX World Country Classification Framework.

Quick facts

Weighting	Free-float market capitalization
Cap factor	N/A
No. of components	Variable
Review frequency	Semi Annual
Calculation/distribution	Realtime 15 sec
Calculation hours	00:00:00 22:15:00
Base value/base date	1000 as of September. 22, 2008
History	Available from Sep. 22, 2008
Inception date	November. 16, 2022

To learn more about the inception date, the currency, the calculation hours and historical values, please see our data vendor code sheet.

CONTACT DETAILS

STOXX customer support | P +41 43 430 7272 | customersupport@stoxx.com | https://qontigo.com/support/

DISCLAIMER

STOXX, Deutsche Boerse Group (DBAG) and their licensors, research partners or data providers do not make any warranties or representations, express or implied, with respect to the timeliness, sequence, accuracy, completeness, currentness, merchantability, quality or fitness for any particular purpose of its index data and exclude any liability in connection therewith. STOXX, DBAG and their licensors, research partners or data providers are not providing investment advice through the publication of indices or in connection therewith. In particular, the inclusion of a company in an index, its weighting, or the exclusion of a company from an index, does not in any way reflect an opinion of STOXX, DBAG or their licensors, research partners or data providers.

On the provider of the partners or data providers.

On the provider of the partners or data providers.

On the provider of the partners or data providers.

BACKTESTED PERFORMANCE

This document contains index performance data based on backtesting, i.e. calculations of how the index might have performed prior to launch if it had existed using the same index methodology and based on historical constituents. Backtested performance information is purely hypothetical and is provided in this document solely for information purposes. Backtested performance does not represent actual performance and should not be interpreted as an indication of actual performance.

CUSTOMIZATION

The index can be used as a basis for the definition of STOXX® Customized Indices, which can be tailored to specific client or mandate needs. STOXX offers customization in almost unlimited forms for example in terms of component selection, weighting schemes and personalized calculation methodologies.

³ gr. div. yield is calculated as gr. return index return minus price index return

4 STOXX data from Sep. 22, 2008 to May 31, 2023

(USD, gross return), all data as of May 31, 2023

STOXX INDICES

STOXX® DEVELOPED WORLD BASIC MATERIALS INDEX

Top 10 Components⁵

Company	Supersector	Country	Weight (%)	
LINDE	Chemicals	United States	10.04	
BHP GROUP LTD.	Basic Resources	Australia	7.91	
AIR LIQUIDE	Chemicals	France	5.02	
RIO TINTO	Basic Resources	Great Britain	3.65	
Shin-Etsu Chemical Co. Ltd.	Chemicals	Japan	3.57	
Air Products & Chemicals Inc.	Chemicals	United States	3.43	
GLENCORE PLC	Basic Resources	Great Britain	3.04	
Freeport-McMoRan	Basic Resources	United States	2.82	
Ecolab Inc.	Chemicals	United States	2.70	
BASF	Chemicals	Germany	2.43	

⁵ Based on the composition as of May 31, 2023