STOXX® DEVELOPED EUROZONE MID CAP INDEX

Index description

The STOXX Developed Eurozone Mid Cap Index is a broad market cap weighted index designed to represent the performance of the Mid Cap companies from Developed Eurozone covering approximately 15% of investable market capitalization. STOXX Developed Eurozone Mid Cap Index is suitable for global investment products which include funds, exchange traded funds, and derivatives and can also be used for further building block approach strategies when appropriate. It follows a robust and modular framework which enables investors to utilize this index for a variety of investment objectives whilst using a consistent approach. It is derived from the STOXX World Equity Index series and its countries follow the STOXX World Country Classification Framework.

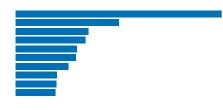
Key facts

- »Broad, yet liquid coverage of Mid cap companies that supports clients' global investment decisions whilst avoiding home biases.
- »A consistent and transparent methodology which fully embraces global standards of governance.
- »Can serve as a basis for numerous derived strategies.
- »Constructed using STOXX World Methodology.
- »Its countries follow the STOXX World Country classification framework.

Descriptive statistics

Index	Market cap (USD bn.)			Components (USD bn.)			Component weight (%)		Turnover (%)
	Full	Free-float	Mean	Median	Largest	Smallest	Largest	Smallest	Last 12 months
STOXX Developed Eurozone Mid Cap Index	1,257.3	831.4	7.1	5.5	29.3	0.3	3.5	0.0	9.8
STOXX Developed World Mid Cap Index	9,150.9	7,900.2	8.3	5.7	43.1	0.1	0.5	0.0	8.3

Supersector weighting (top 10)



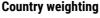
21.8% Industrial Goods & Services 10.9% Health Care

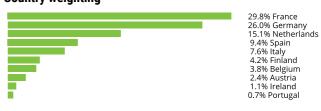
7.7% Construction & Materials 7.4% Banks 6.5% Chemicals 6.4% Media

5.6% Insurance 4.4% Utilities

4.3% Automobiles & Parts

4.2% Energy





Risk and return figures¹

Index returns				R	eturn (%)			Anr	nualized re	turn (%)
	Last month	YTD	1Y	3Y	5Y	Last month	YTD	1Y	зү	5Y
STOXX Developed Eurozone Mid Cap Index	-6.4	4.8	-3.9	12.8	-3.3	N/A	N/A	-3.8	4.1	-0.7
STOXX Developed World Mid Cap Index	-3.4	1.4	-5.4	22.6	17.7	N/A	N/A	-5.4	7.0	3.3
Index volatility and risk	Annualized volatility (%) Annualized Sharpe						pe ratio²			
STOXX Developed Eurozone Mid Cap Index	14.2	19.3	23.3	20.5	21.3	N/A	N/A	-0.3	0.2	-0.0
STOXX Developed World Mid Cap Index	11.7	14.0	19.0	16.6	18.5	N/A	N/A	-0.5	0.4	0.2
Index to benchmark		Correlation					Tracking	error (%)		
STOXX Developed Eurozone Mid Cap Index	0.8	0.7	0.8	0.7	0.8	8.4	13.5	15.1	13.9	13.7
Index to benchmark					Beta			Annualiz	ed informa	ition ratio
STOXX Developed Eurozone Mid Cap Index	1.0	1.0	0.9	0.9	0.9	-4.3	0.6	0.1	-0.2	-0.3

¹ For information on data calculation, please refer to STOXX calculation reference guide

(USD, net return), all data as of May 31, 2023



² Based on EURIBOR1M

STOXX® DEVELOPED EUROZONE MID CAP INDEX

Fundamentals (for last 12 months)

Index	Price/earnings incl. negative		Price/earnings excl. negative		Price/ book	Dividend yield (%) ³	Price/ sales	Price/ cash flow	
	Trailing	Projected	Trailing	Projected	Trailing	Trailing	Trailing	Trailing	
STOXX Developed Eurozone Mid Cap Index	18.2	11.4	13.0	10.9	1.2	2.2	0.8	1.8	
STOXX Developed World Mid Cap Index	61.0	16.7	16.0	15.3	1.9	1.5	1.3	4.4	

Performance and annual returns4





STOXX® Developed Eurozone Mid Cap Index

STOXX® Developed World Mid Cap Index

Versions and symbols

Index		ISIN	Symbol	Bloomberg	Reuters
Gross Return	EUR	CH1213344158	SWDEZMGR		.SWDEZMGR
Net Return	EUR	CH1213344141	SWDEZMR		.SWDEZMR
Price	EUR	CH1213344166	SWDEZMP		.SWDEZMP
Gross Return	USD	CH1213344125	SWDEZMGV		.SWDEZMGV
Net Return	USD	CH1213344117	SWDEZMV		.SWDEZMV
Price	USD	CH1213344133	SWDEZML	**	.SWDEZML

Complete list available here: www.stoxx.com/data/vendor_codes.html

Methodology

The STOXX Developed Eurozone Mid Cap Index is a broad market cap weighted index designed to represent the performance of the Mid Cap companies from Developed Eurozone covering approximately 15% of investable market capitalization. STOXX Developed Eurozone Mid Cap Index is suitable for global investment products which include funds, exchange traded funds, and derivatives and can also be used for further building block approach strategies when appropriate. It follows a robust and modular framework which enables investors to utilize this index for a variety of investment objectives whilst using a consistent approach. It is derived from the STOXX World Equity Index series and its countries follow the STOXX World Country Classification Framework.

Quick facts

Free-float market capitalization
N/A
Variable
Semi Annual
Realtime 15 sec
00:00:00 22:15:00
1000 as of March. 21, 1997
Available from Mar. 21, 1997
November. 16, 2022

To learn more about the inception date, the currency, the calculation hours and historical values, please see our data vendor code sheet.

CONTACT DETAILS

STOXX customer support | P +41 43 430 7272 | customersupport@stoxx.com | https://qontigo.com/support/

DISCLAIMER

STOXX, Deutsche Boerse Group (DBAG) and their licensors, research partners or data providers do not make any warranties or representations, express or implied, with respect to the timeliness, sequence, accuracy, completeness, currentness, merchantability, quality or fitness for any particular purpose of its index data and exclude any liability in connection therewith. STOXX, DBAG and their licensors, research partners or data providers are not providing investment advice through the publication of indices or in connection therewith. In particular, the inclusion of a company in an index, its weighting, or the exclusion of a company from an index, does not in any way reflect an opinion of STOXX, DBAG or their licensors, research partners or data providers.

On the provider of the partners or data providers.

On the provider of the partners or data providers.

On the provider of the partners or data providers.

BACKTESTED PERFORMANCE

This document contains index performance data based on backtesting, i.e. calculations of how the index might have performed prior to launch if it had existed using the same index methodology and based on historical constituents. Backtested performance information is purely hypothetical and is provided in this document solely for information purposes. Backtested performance does not represent actual performance and should not be interpreted as an indication of actual performance.

CUSTOMIZATION

The index can be used as a basis for the definition of STOXX® Customized Indices, which can be tailored to specific client or mandate needs. STOXX offers customization in almost unlimited forms for example in terms of component selection, weighting schemes and personalized calculation methodologies.

³ Net dividend yield is calculated as net return index return minus price index return

⁴ STOXX data from Mar. 21, 1997 to May 31, 2023

(USD, net return), all data as of May 31, 2023

STOXX® DEVELOPED EUROZONE MID CAP INDEX

Company	Supersector	Country	Weight (%)	
WOLTERS KLUWER	Media	Netherlands	3.52	
DEUTSCHE BANK	Banks	Germany	2.48	
MICHELIN	Automobiles & Parts	France	2.43	
VEOLIA ENVIRONNEMENT	Utilities	France	2.38	
ASM INTERNATIONAL	Technology	Netherlands	2.30	
GRP SOCIETE GENERALE	Banks	France	2.24	
REPSOL	Energy	Spain	2.16	
PUBLICIS GRP	Media	France	2.11	
PHILIPS	Health Care	Netherlands	2.10	
FERROVIAL	Construction & Materials	Spain	1.93	

⁵ Based on the composition as of May 31, 2023

Top 10 Components⁵