#### **OPTIMISED INDICES**

# STOXX® EUROPE 600 OPTIMISED TELECOMMUNICATIONS INDEX

### Index description

The STOXX Europe 600 Optimised Supersector Indices are derived from the STOXX Europe 600 Index, which comprises 600 of the largest European stocks by free-float market cap. Index components are selected by equity turnover value (three-month average daily turnover value - 3-month ADTV) and availability to borrow (based on the average data over seven trading days, as provided by data explorers in EUR). The EURO STOXX Optimised Banks is derived from the STOXX Europe 600 Optimised Banks Index and covers Eurozone companies.

#### Key facts

» Indices which use liquidity and stock borrowing as explicit factors in constituent selection to ensure tradability for long and short positions. Filters based on liquidity and availability to borrow are applied at the supersector level.

» A sector-dependent liquidity factor reduces the weighting of those components whose average daily turnover, as a fraction of the free-float market cap, is above the supersector average. This liquidity weighting methodology enhances the tradability of each index while retaining the freefloat market cap weighting across the larger, more liquid stocks.

» Single stock weighting caps produce hedging tools that reduce idiosyncratic single-stock exposures, decrease volatility and improve diversification. These percentage weighting caps are defined based on the number of index components to ensure relevance across a heterogeneous group of supersectors.

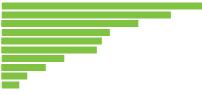
#### **Descriptive statistics**


Index	Market cap (EUR bn.)			Components (EUR bn.)			Component weight (%)		Turnover (%)	
	Full	Free-float	Mean	Median	Largest	Smallest	Largest	Smallest	Last 12 months	
STOXX Europe 600 Optimised Telecommunications Index	367.7	268.9	14.2	12.0	54.6	1.2	20.3	0.4	18.5	
STOXX Europe 600 Index	12,330.5	9,680.6	16.1	5.6	304.5	0.4	3.1	0.0	3.4	

#### Supersector weighting (top 10)



#### Country weighting





#### Risk and return figures<sup>1</sup>

Index returns	Return (%) Annualized return (%)							turn (%)		
	Last month	YTD	1Y	3Y	5Y	Last month	YTD	1Y	3Y	5Y
STOXX Europe 600 Optimised Telecommunications Index	-6.2	9.1	-13.0	8.0	-2.8	N/A	N/A	-13.1	2.6	-0.6
STOXX Europe 600 Index	-2.5	8.2	4.6	38.9	33.6	N/A	N/A	4.7	11.7	6.0
Index volatility and risk	Annualized volatility (%) Annualized Sharpe ra						pe ratio²			
STOXX Europe 600 Optimised Telecommunications Index	10.8	12.7	14.5	15.6	17.9	N/A	N/A	-1.1	0.1	-0.0
STOXX Europe 600 Index	11.5	12.8	15.5	16.3	17.9	N/A	N/A	0.2	0.6	0.3
Index to benchmark	Correlation Tracking e					error (%)				
STOXX Europe 600 Optimised Telecommunications Index	0.5	0.6	0.7	0.7	0.8	10.7	11.5	12.5	11.8	12.4
Index to benchmark	Beta Annualized information r						ation ratio			
STOXX Europe 600 Optimised Telecommunications Index	0.5	0.6	0.6	0.7	0.8	-4.1	0.1	-1.6	-0.8	-0.6

<sup>1</sup> For information on data calculation, please refer to STOXX <u>calculation reference guide</u>



(EUR, net return), all data as of May 31, 2023

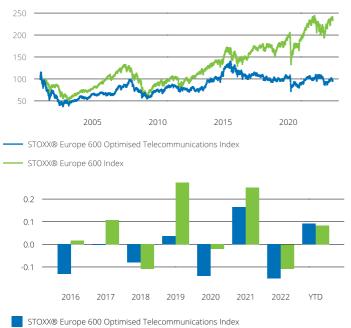
STOXX Ltd. is part of Qontigo

## OPTIMISED INDICES STOXX® EUROPE 600 OPTIMISED TELECOMMUNICATIONS

#### Fundamentals (for last 12 months)

Index		Price/earnings incl. negative		Price/earnings excl. negative		Dividend yield (%) <sup>3</sup>	Price/ sales	Price/ cash flow	
	Trailing	Projected	Trailing	Projected	Trailing	Trailing	Trailing	Trailing	
STOXX Europe 600 Optimised Telecommunications Index	17.7	14.5	14.0	12.9	1.5	3.4	1.0	0.1	
STOXX Europe 600 Index	15.2	12.7	13.4	12.5	1.8	2.7	1.2	1.7	

### Performance and annual returns<sup>4</sup>



STOXX® Europe 600 Index

#### Versions and symbols

KOKR SXOI	KR INDEX	SXOKR SXOKR
		SXOKR
KOKP SXOI		
	KP INDEX .	SXOKP
KOKP SXOI	KP INDEX	SXOKP
KOKV SXOI	V INDEX	SXOKV
KOKV SXOI	V INDEX	SXOKV
KOKL SXOI	KL INDEX	SXOKL
KOKL SXOI	KL INDEX	SXOKL
> >	KOKV SXOI   KOKV SXOI   KOKL SXOI	KOKV SXOKV INDEX . KOKV SXOKV INDEX . KOKL SXOKL INDEX .

Complete list available here: www.stoxx.com/data/vendor\_codes.html

## Methodology

All STOXX Europe 600 stocks, excluding stocks from Greece and Iceland, are eligible. Equity turnover and the availability of funds to borrow are calculated for each eligible company:

Equity turnover: 3-month ADTV in EUR.

Availability of funds to borrow: based on averaged data over seven trading days, as provided by Data Explorers in EUR. The 30 least liquid and the 30 hardest to borrow stocks are deleted, starting with the smallest, considering the following conditions:

» At least 10 stocks must remain in the relevant supersector

» The combined free-float market cap of the excluded stocks from a particular supersector must not exceed 20%.

The detailed methodology, including calculation formula and full requirements, can be found in our rulebook:

www.stoxx.com/indices/rulebooks.html

QUICK TACTS	
Weighting	Free-float market cap, subject to liquidity factor (ADTV) and cap
Cap factor	Cap factor of 10%, 15% or 20% depending on the number of
No. of components	Variable
Review frequency	Quarterly (Mar., Jun., Sep., Dec.)
Calculation/distribution	Price and net return (EUR): realtime (every 15 seconds)
Calculation hours	Realtime: 9:00 am - 6:00 pm CET
Base value/base date	1,000 as of Dec. 31, 2000
History	Available daily back to Dec. 31, 2000
Inception date	Jul. 14, 2009

#### CONTACT DETAILS

STOXX customer support | P +41 43 430 7272 | customersupport@stoxx.com | https://gontigo.com/support/

#### DISCLAIMER

STOXX, Deutsche Börse Group and their licensors, research partners or data providers do not make any warranties or representations, express or implied, with respect to the timeliness, sequence, accuracy, completeness, currentness, merchantability, quality or fitness for any particular purpose of its index data and exclude any liability in connection therewith. STOXX, Deutsche Börse Group and their licensors, research partners or data providers are not providing investment advice through the publication of indices or in connection therewith. In particular, the inclusion of a company in an index, its weighting, or the exclusion of a company from an index, does not in any way reflect an opinion of STOXX, Deutsche Börse Group or their licensors, research partners or data providers on the merits of that company. Financial instruments based on the STOXX® indices, DAX® indices or on any otheir indices supported by STOXX are in no way sponsored, endorsed, sold or promoted by STOXX, Deutsche Börse Group or their licensors, research partners or data providers.

Quick foote

#### BACKTESTED PERFORMANCE

This document contains index performance data based on backtesting, i.e. calculations of how the index might have performed prior to launch if it had existed using the same index methodology and based on historical constituents. Backtested performance information is purely hypothetical and is provided in this document solely for information purposes. Backtested performance does not represent actual performance and should not be interpreted as an indication of actual performance.

#### CUSTOMIZATION

The index can be used as a basis for the definition of STOXX® Customized Indices, which can be tailored to specific client or mandate needs. STOXX offers a wide range of customization, in terms of component selection, weighting schemes and personalized calculation methodologies.

<sup>3</sup> Net dividend yield is calculated as net return index return minus price index return <sup>4</sup> STOXX data from Jan. 02, 2001 to May 31, 2023

## OPTIMISED INDICES STOXX® EUROPE 600 OPTIMISED TELECOMMUNICATIONS INDEX

## Top 10 Components<sup>5</sup>

Company	Supersector	Country	Weight (%)	
DEUTSCHE TELEKOM	Telecommunications	Germany	20.29	
ORANGE	Telecommunications	France	9.65	
VODAFONE GRP	Telecommunications	Great Britain	8.82	
TELEFONICA	Telecommunications	Spain	8.57	
CELLNEX TELECOM	Telecommunications	Spain	8.55	
NOKIA	Telecommunications	Finland	7.52	
SWISSCOM	Telecommunications	Switzerland	6.34	
ERICSSON LM B	Telecommunications	Sweden	6.26	
BT GRP	Telecommunications	Great Britain	5.03	
KPN	Telecommunications	Netherlands	4.47	

 $^{\rm 5}$  Based on the composition as of May 31, 2023